



387.73

# WEEKLY MARKET INFORMATION REPORT – FOR THE WEEK ENDING THURSDAY DECEMBER 5, 2024

The following information is collected from various sources and disseminated by Beef Farmers of Ontario.

# ONTARIO DIRECT TO PACKER RAILGRADE CATTLE TRADE

Prices are on a carcass weight basis before grade and weight discounts:

A Grade Steers 416.00-420.00 A Grade Heifers 416.00-420.00

# **ONTARIO LIVE CATTLE TRADE**

Ontario auction sales thi	s week saw weighted	l average pri	ce ranges for:	_		
FED CATTLE		Volume	Price Range	Average	Тор	Last Week Avg
Large Frame Steers +12	250	86	248.32-258.61	254.73	263.75	223.55
Medium Frame Steers	+1250	60	251.67-245.34	245.34	277.00	232.56
Large & Medium Frame	Steers +1250	146	239.26-256.99	252.25	277.00	231.59
Large Frame Heifers +1	L000	82	237.04-261.64	249.45	311.00	241.11
Medium Frame Heifers	+1000	93	228.09-257.58	246.41	306.00	231.92
Large & Medium Frame	Heifers +1000	175	231.11-260.64	248.20	311.00	233.75
Fed steers, Dairy & Dai	ry Cross +1250	39	212.64-224.74	218.75	250.00	212.42
Fed heifers, Dairy & Da	airy Cross +1000	73	144.31-219.83	187.53	245.00	193.30
Cows - All Weights		2577	108.70-160.12	140.86	287.07	132.57
Bulls - All Weights		116	152.96-192.86	174.34	235.00	180.32
STOCKERS - Large and I	Medium Frame					
STEERS	Volume	Price	e Range	Average	Тор	Last Week Avg
1000+	519	316.7	6-355.53	336.50	366.50	334.46
900-999	285	329.7	4-373.73	354.67	387.00	341.37
800-899	197	311.8	0-378.87	360.25	400.00	357.36
700-799	276	317.9	6-409.38	379.62	442.00	375.29
600-699	463	365.0	7-446.75	414.26	477.50	411.36
500-599	515	392.9	3-503.33	458.44	542.50	452.59
400-499	353	423.6	5-549.05	498.27	615.00	487.48
<399	121	414.3	8-601.68	522.23	1050.00	496.94
STOCKERS - Large and I	Medium Frame					
HEIFERS	Volume	Price	e Range	Average	Тор	Last Week Avg
+900	172		9-311.11	286.28	331.00	291.95
800-899	164	268.3	1-321.93	314.60	340.00	314.90
700-799	160		8-334.08	313.18	379.00	316.17
600-699	301		8-373.85	339.70	410.00	348.72
500-599	507		7-430.49	400.01	460.00	391.53
400-499	339		8-445.88	395.05	490.00	401.89
300-399	108	360.5	8-444.72	407.87	550.00	401.16

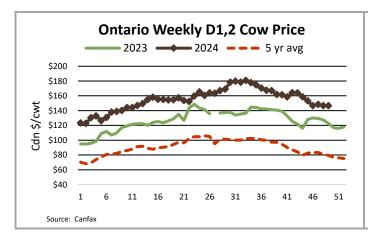
390.33-499.33

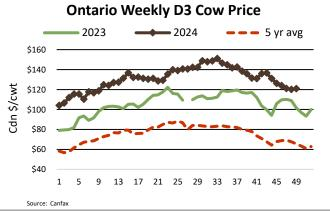
448.80

00.088

15

<299





At Kawartha Lakes Community Sale Barn: Nov 30, 2024-175 cows, 12 bulls, 27 veal, 30 fed cattle, 32 stockers

	Price Range	Avg.	Тор
Large & Medium Frame Fed Steers +1250 lbs	247.00-247.00	247.00	247.00
Large & Medium Frame Fed Heifers +1000 lbs	222.50-245.00	241.34	245.00
Cows	247.00-247.00	247.00	247.00
Bulls over 1600 lbs	162.50-190.00	171.22	190.00
Veal Calves Over 600 lbs	210.00-280.00	228.67	280.00
Veal Calves 125 lbs & under	700.00-1050.00	747.35	1050.00

At Denfield Livestock Exchange Inc.: Dec 3, 2024 - 85 Fed Cattle, 8 Stockers, 67 Cows, 5 Bulls, 150 Drop Calves

	Price Range	Average	Тор
Large & Medium Frame Fed Steers +1250 lbs	254.50-260.00	257.75	277.00
Large & Medium Frame Fed Heifers +1000 lbs	260.25-272.50	266.50	299.00
Cows	120.00-165.00	139.80	183.00

At Aylmer Stockyards Inc.: Dec 4, 2024 - 21 Veal, 285 Cows, 61 Fed cattle, 15 Stockers, 2 Bulls

	Price Kalige	Average	тор
Large & Medium Frame Fed Steers +1250 lbs	235.99-252,00	243.90	252.00
Large & Medium Frame Fed Heifers +1000 lbs	172.99-252.00	235.89	252.00
Fed Heifers, dairy & dairy cross 1000+ lbs	121.99-224.00	198.10	224.00
Cows	94.99-200.00	143.10	224.00
Veal calves over 600 lb	243.00-329.99	285.70	329.99

# **ONTARIO STOCKER & FEEDER TRADE**

Stocker sale at Brussels Livestock: Nov 29, 2024 - 1,551 Stockers

Steers	Price Range	Average	Тор	Heifers	Price Range	Average	Тор
1000+	318.50-348.25	332.65	348.25				
900-999	335.00-370.00	348.05	380.00	900+	276.00-321.50	297.84	331.00
800-899	329.00-382.50	362.12	387.50	800-899	308.00-340.00	331.37	340.00
700-799	375.00-407.50	391.87	407.50	700-799	298.00-337.00	318.59	342.00
600-699	412.00-461.50	438.86	477.50	600-699	330.00-384.00	353.30	410.00
500-599	470.00-542.50	506.43	542.50	500-599	365.00-450.30	432.16	450.30
400-499	500.00-587.00	528.65	615.00	400-499	348.00-448.00	410.14	448.00
<399	540.00-615.00	576.67	645.00	300-399	367.50-477.50	422.50	550.00

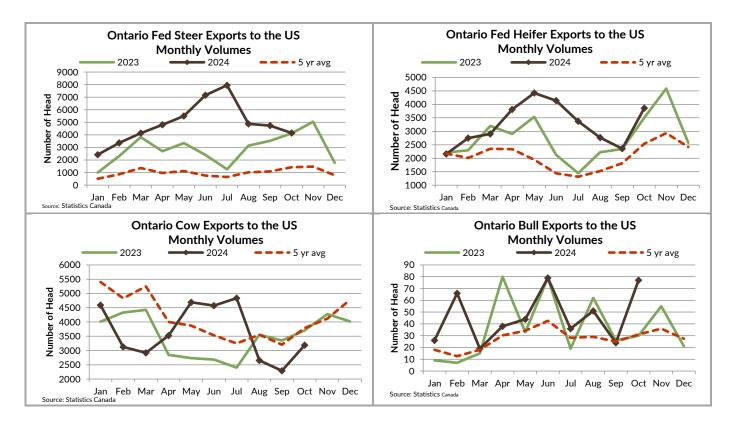
Stocker sale at Community Livestock Exchange: Dec 3, 2024: 167 Stockers

Steers	Price Range	Average	Тор	Heifers	Price Range	Average	Тор
600-699	267.49-450.00	361.79	450.00	600-699	210.00-310.99	281.40	310.99
500-599	337.50-512.50	436.80	512.50	500-599	295.00-395.00	328.29	395.00
400-499	279.99-595.00	477.89	595.00	400-499	264.99-409.99	321.89	465.00

Stocker sale	e at Keady Livestock N	Market: Dec 3	s, 2024- 29	2 Stockers			
Steers	Price Range	Average	Тор	Heifers	Price Range	Average	Тор
700-799	390.00-442.00	424.57	442.00	700-799	301.00-339.00	319.97	339.00
600-699	370.00-412.50	401.72	465.00	600-699	314.00-397.00	357.07	397.00
500-599	467.50-522.50	484.68	522.50	500-599	350.00-425.00	399.75	431.00
400-499	525.00-580.00	550.37	600.00	400-499	355.00-440.00	390.36	450.00
<399	495.00-635.00	585.71	635.00	300-399	330.00-450.00	418.00	450.00
	e at Renfrew Pontiac I		*				
Steers	Price Range	Average	Тор	Heifers	Price Range	Average	Тор
900-999	225.00-370.00	353.20	370.00				
800-899	254.99-379.00	366.29	379.00	800-899	254.99-320.00	316.90	320.00
700-799	270.00-415.00	382.50	415.00	700-799	254.99-347.99	325.80	347.99
600-699	325.00-467.49	419.89	467.49	600-699	204.99-389.99	341.29	389.99
500-599	314.99-516.99	469.29	516.99	500-599	250.00-452.50	375.99	452.50
400-499	304.99-559.99	483.19	559.99	400-499	275.00-490.00	365.09	490.00
<399	304.99-554.90	485.50	554.90	300-399	342.49-445.00	388.70	445.00
Charles and	t Outouio Livrosto de	- Freshaman D	4 2024	400 Ct- also			
	at Ontario Livestock	_				<b>A</b>	<b>T</b>
Steers	Price Range	Average	Top	Heifers	Price Range	Average	Тор
1000+	322.00-366.50	344.89	366.50	000	040 00 040 00	000 70	040.00
900-999	356.00-387.00	370.84	387.00	900+	210.00-319.00	290.70	319.00
800-899	372.00-400.00	386.69	400.00	700 700	070 00 070 00	070.00	070.00
700-799	424.00-424.00	424.00	424.00	700-799	379.00-379.00	379.00	379.00
				600-699	377.50-382.50	380.00	382.50
Stocker sale	e at Ontario Livestock	Exchange: D	ec 5. 2024	- 438 Stocke	ers		
Steers	Price Range	Average	Тор	Heifers	Price Range	Average	Тор
	J	J	•	900+	230.00-300.00	269.00	300.00
				800-899	275.00-335.00	313.00	335.00
700-799	305.00-430.00	375.34	435.00	700-799	280.00-315.00	301.59	355.00
600-699	330.00-465.00	405.75	465.00	600-699	295.00-365.00	340.86	400.00
500-599	320.00-470.00	392.98	520.00	500-599	310.00-405.00	364.29	412.50
400-499	380.00-490.00	443.45	540.00	400-499	345.00-425.00	381.53	455.00
	ONTARIO	STOCKER	& FEEDE	R TRADE	SPECIAL FALL S	ALES	
Stocker sale	at Kawartha Lakes C	Community Sa	le Barn Inc	.: Dec 4, 2024	4 - 637 Stockers		
Steers	Price Range	Average	Тор	Heifers	Price Range	Average	Тор
700-799	285.00-414.00	371.12	414.00	700-799	250.00-327.50	284.31	327.50
600-699	365.00-433.00	414.25	449.00	600-699	261.00-396.00	352.23	396.00
500-599	377.50-478.00	438.15	482.50	500-599	330.00-437.50	413.75	460.00
400-499	460.00-540.00	508.92	560.00	400-499	330.00-465.00	429.15	475.00
<399	390.00-570.00	493.68	570.00	300-399	400.00-460.00	427.98	460.00
Stockers so	ld actively at steady to	o higher price	s with good	l buyer demai	nd.		

# WEEKLY LIVE CATTLE EXPORTS - ONTARIO (USDA)

	Week ending Nov 23, 2024	Week ending Nov 16, 2024	Year to Date
Total live slaughter cattle exported	4,289	4,040	159,175
through Ontario ports to the U.S.			
Steers & Heifers & Cows	4,173	3,902	154,156
Bulls	116	138	5,019



# MONTHLY LIVE CATTLE EXPORTS TO THE U.S. FROM ONTARIO (Canfax/Stats Canada)

	October 2024	YTD 2024	Jan 1-Oct 2023	% change from 2023
Steers	4,142	49,053	27,626	78%
Heifers	3,860	32,533	25,795	26%
Cows	3,188	36,392	34,041	7%
Bulls	77	460	360	28%
Feeders	1356	1578	715	121%
Total	12,623	120,016	88,537	36%

# LIVE CATTLE - CANADA (AAFC/USDA)

IMPORTS		Import % change from 2023 YTD	EXPORTS		Export % change from 2023 YTD
Jan 1- Sep 30/20	24		Jan 1- Nov 16/24		
Pure bred	3,230	-58%	Processing steers, heifers & cows	509,893	17%
Non-pure bred	235,911	14%	Feeder cattle & calves	139,535	-13%
			Bulls	27.772	-20%

# FEDERALLY INSPECTED PROCESSING - Canfax/CBGA

	Week Ending Nov 30, 2024	# of hd change from week ago	YTD	% Change (Week Ago)	% Change (Year Ago)
ONTARIO	11,391	260	449,882	2%	-13.2%
CANADA	60,632	-5,010	2,766,775	-8%	-5.0%
Western Processing	47,511	-5,183	2,239,922	-10%	-3.4%
Eastern Processing	13,121	173	526,853	1%	-11.4%

# **AVERAGE CARCASS WEIGHTS - Canfax/CBGA**

	CAN	IADA	ONTARIO		
Week ending	Steers	Heifers	Steers	Heifers	
30-Nov-24	971	882	977	847	
23-Nov-24	977	876	986	855	
02-Dec-23	972	869	962	850	

# DOMESTIC BEEF PRODUCTION - CANADA (million pounds) (Canfax/CBGA)

	November 30, 2024	Wk ago chg	YTD	YTD chg
Fed	48.3	-8.2%	2,171.8	0.1%
Non-Fed	7.0	-7.1%	300.2	-15.8%
Total	55.3	-8.0%	2,472.0	-2.1%

#### USDA ESTIMATED CATTLE PROCESSING VOLUME

Week Ending Previous Week Year Ago
Dec 7, 2024

Grand Total 614,000 536,000 638,000

# QUEBEC ELECTRONIC AUCTION MARKET (F.O.B. THE FEEDLOT)

Price Change from Last Week

For the week ending December 5, 2024 N/A N/A

#### ALBERTA DIRECT TRADE

Alberta's direct trade: for the week ending December 5, 2024

 Steers
 Live- FOB
 N/T
 Rail- FOB
 412.75-413.50

 Heifers
 Live- FOB
 250.00-250.00
 Rail- FOB
 413.00-413.50

# U.S. TRADE (U.S. funds)

The U.S. cash cattle trade: for the week ending December 5, 2024

Choice and Select Steers and Heifers: Live 189.00-192.00

Rail 295.00-301.00

# U.S. BOXED BEEF CUT-OUT VALUES (U.S. funds)

Choice Select 600-900 600-900

Current Five-Day Average 310.11 276.29

# CANADIAN BEEF EXPORTS Jan 1 - Sep 30/2024 (AAFC)

	Tonnes	% chg	vol chg		Tonnes	% chg	vol chg
<b>United States</b>	275,728	3%	6,891	Mexico	22,620	-6%	-1,505
Japan	34,407	-1%	-343	South Korea	11,274	8%	844
Vietnam	8,480	-11%	-1,005	Total	367,576	2%	5,653

# **BEEF IMPORTS - CANADA (AAFC)**

	Jan 1 – Nov 23, 2024	Last Year Same Time	% Change
United States	91,056	95,541	-5%
Australia	26,410	16,898	56%
New Zealand	23,401	16,313	43%
Uruguay	9,260	8,885	4%
Mexico	10,789	10,466	3%
Non-CUSMA	69,465	47,312	47%
EU-27 (beef/veal total)	12,568	11,378	10%
Total	242,949	206,793	17%

#### CHICAGO MERCANTILE EXCHANGE

Closing quotes on futures *today* were as follows:

Live Cattle		-	Feeder	Cattle		Corn		
Dec	187.38	+0.40	Jan	255.83	+0.90	Dec	4.306	+4.2
Feb	186.18	-0.15	Mar	254.68	+1.08	Mar	4.400	+5.0
Apr	188.30	-0.25	Apr	255.58	+0.95	May	4.452	+4.6
Jun	184.10	+0.03	May	255.75	+0.93	Jul	4.476	+4.6
Aug	183.05	+0.25	Aug	260.55	+1.15	Sep	4.336	+3.2
Oct	185.18	+0.45	Sep	260.18	+1.05	Dec	4.372	+3.2
Soybeans	115 ¢/h		Soft Re	d Winter Whe	at	Canadi	an \$	

Soybeans		Soft Red Winter Wheat US \$/bu			Canadian \$			
US \$/bu								
Jan	9.936	n/c	Dec	5.424	-4.2	Spot	70.62	-0.66
Mar	9.992	-1.2	Mar	5.572	-1.0	Dec	70.67	-0.66
May	10.086	-2.2	May	5.654	-1.2	Mar	70.92	-0.65
Jul	10.200	-2.6	Jul	5.712	-1.2	Jun	71.15	-0.66
Aug	10.170	-2.4	Sep	5.832	-1.2	Sep	71.39	-0.64
Sep	10.036	-2.0	Dec	5.986	-1.4	Dec	71.64	-0.61

Beef Farmers of Ontario I Phone: 519.824.0334 I Fax: 519.824.9101 I Email: markets@ontariobeef.com

#### ONTARIO STOCKER & FEEDER SPECIAL FALL SALES

Dec 07	1:00 pm	Maple Hill Auctions Ltd	Eastern Showcase Limousin Sale
Dec 12	11:00 am	Ontario Stockyards Inc	Special Vaccinated Calf Sale in reg sale
Jan 24	11:00 am	Community Livestock Exchange	Quinte Cattlemen's Sale
Jan 29	10:00 am	Kawartha Lakes Sales Barn	Peterborough Cattlemen/ Victoria Beef Producers-
Mar 14	11:00 am	Community Livestock Exchange	Quinte Cattlemen's Sale
May 1	10:00 am	Grey Bruce Livestock Co-op -Wiarton	Stocker Sale – 90% vaccinated
May 2	11:00 am	Community Livestock Exchange	Quinte Cattlemen's Sale
May 3	10:00 am	Algoma Co-op Livestock- Thessalon	Stockers- Farm fresh, 50% vaccinated,
May 7	10:00 am	Kawartha Lakes Sales Barn	Peterborough Cattlemen/ Victoria Beef Producers

#### Comments for the week ending December 5, 2024

Fed steers and heifers sold through auction markets this week at 321 head, were up 49 head from the previous week but 19 head smaller than the same time last year. Fed steers averaged \$252.25/cwt, up \$20.66/cwt from the previous week's trade and \$29.50/cwt above year ago prices. Fed heifers averaged \$248.20/cwt, up \$14.45/cwt from last week and \$27.72/cwt higher than last year. Auction markets reported on December 3<sup>rd</sup>, fed steers and heifers sold on a steady market. On December 5<sup>th</sup>, fed steers and heifers sold at prices \$3.00-\$4.00 higher.

In Ontario, dressed sales have been reported at \$416/cwt delivered, \$5/cwt higher than the previous week. Cattle that traded were being booked for the week of December 9th and 16th delivery. For the week ending November 30<sup>th</sup>, Eastern Canadian processing was 0.3% above the year ago and 3.9% below the five-year average. YTD processing is down 11%, with steers down 9% and heifers down 7%, cows down 24% and bulls down 38%. For the week ending November 23<sup>rd</sup>, Eastern fed cattle and cow exports to the US were 4,300 head, 34% higher than last year and 68% above the five-year average. YTD exports are up 25% from last year.

Cull cow receipts sold through auction markets this week were 2,577 head, up 133 head from last week but down 406 head from last year. Cows averaged \$133.04/cwt up \$0.47/cwt from last week and up \$22.00/cwt from last year. Beef cows averaged \$140.86/cwt, up \$0.19/cwt from the previous week's trade and \$18.66/cwt above year ago prices. Auction markets reported this week cows and bulls sold steady.

Receipts of 4,495 stocker and feeder cattle sold through Ontario auction markets this week down 3,212 head from the previous week and 599 head less than the same week last year. Auction markets reported last week that stockers sold fully steady. This week, feeder cattle continue to sell actively at stronger prices and stockers sold actively at steady to higher prices with good buyer demand. Actual average prices collected this week saw steers from 400-500 lbs trading \$10.79/cwt higher than last week on average, 500-600 lbs up \$5.85/cwt, 600-700 lbs up \$2.90/cwt, 700-800 lbs up \$4.33/cwt, 800-900 lbs were up \$2.89/cwt, steers 900-1000 lbs up \$13.30/cwt and steers 1000 lbs plus averaged \$7.96/cwt weaker than the previous week's weighted average prices. Heifers from 300-400 lbs were up \$6.71/cwt from last week on average, 400-500 lbs down \$6.84/cwt, 500-600 lbs up \$8.48/cwt, 600-700 lbs down \$9.02/cwt, 700-800 lbs down \$2.99/cwt, 800-900 lbs down \$0.30/cwt and heifers 900 lbs and over averaged \$5.67/cwt weaker than the previous week's weighted average prices. For the week ending November  $23^{rd}$ , Eastern Canadian feeder exports to the US were 1,453 head, 65% higher than last year and 162% above the five-year average. YTD feeder exports are up 9% from last year.

The Quebec electronic market prices are not available at press time.

Alberta direct trade last week saw the fed cattle market continue to rally, trading in the high \$240's/cwt. Dressed sales were reported at \$408-\$411/cwt delivered; \$3/cwt stronger than the previous week. Negotiated cash sales were in the mid \$250's/cwt FOB the feedlot. The Alberta cash-to-futures basis was \$15.13/cwt, \$3.69/cwt weaker than the five-year average, and was the weakest basis since 2004 for the same week. For the week ending November 23<sup>rd</sup>, Canadian processing cattle exports (cows/fed cattle) to the US totaled 14,771 head, the largest exports seen this year. On Wednesday December 4<sup>th</sup>, light trade developed with dressed sales at \$415/cwt delivered, \$4-7/cwt higher than the previous week. For the week ending November 30<sup>th</sup>, Western Canadian fed processing was 40,570 head, the third largest processing for the year and 10% lower than year ago for the same period. December is traditionally a strong market for fed cattle, in 8 out of the past 10 years, fed cattle prices have established fourth quarter highs in December.

The U.S. cash cattle trade last week saw trade in the Southern feeding states from \$188-190/cwt, \$2-3/cwt stronger than the previous week. Trade in Nebraska was \$190-192/cwt live, and \$295/cwt dressed. Live sales were \$5/cwt higher than the previous week with dressed sales up \$3-5/cwt. On Wednesday December 4<sup>th</sup>, around 1,000 head of cattle traded between Iowa and Nebraska with live sales marked at \$190/cwt, mostly steady with last week. On Thursday, dressed bids in the Northern feeding states have been reported up to \$297/cwt, steady to a little stronger than last week. In Texas and Kansas, live bids have been noted at \$190/cwt, steady with previous week.

In the US, trade turned moderately active in advance of the US Thanksgiving holiday. US processing for the holiday shortened week was estimated at 528,000 head, down 103,000 head from previous week. US cattle on feed inventories on November 1<sup>st</sup> totaled 12 million head, the third largest November 1<sup>st</sup> inventory since reporting began. Choice cutouts have been steadily gaining ground over the previous week and a half, and by mid-week were at their highest point in three weeks. Choice cutouts closed 1.5% stronger than the previous week, to \$311.26/cwt, and 3.6% higher than last year. Select cutouts were a slight 1% stronger, closing at \$274.30/cwt, 1.4% higher than last year. Middle primals continue to support the beef complex. Rib primals values established new record highs. Timing wise rib values usually peak in late November/early December. On the flip side, Chuck primals have dropped 16% since late October and are not too far off annual lows.