



### WEEKLY MARKET INFORMATION REPORT – FOR THE WEEK ENDING THURSDAY SEPTEMBER 5, 2024

The following information is collected from various sources and disseminated by Beef Farmers of Ontario.

#### ONTARIO DIRECT TO PACKER RAILGRADE CATTLE TRADE

Prices are on a carcass weight basis before grade and weight discounts:

A Grade Steers 408.00 A Grade Heifers 408.00

#### ONTARIO LIVE CATTLE TRADE

<u> </u>	1 11 1			
( )ntario aliction	cales this week	COM MAIGHTAN OVA	rage price ranges fo	٦r.
Ontaile auction	Sales tills week	saw weighted ave	rage price ranges re	<i>י</i> וע

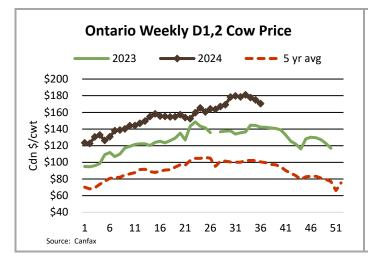
FED CATTLE	Volume	Price Range	Average	Тор	Last Week Avg
Large Frame Steers +1250	38	235.74-247.00	240.15	256.00	247.25
Medium Frame Steers +1250	47	210.96-236.78	223.56	268.00	229.79
Large & Medium Frame Steers +1250	76	221.07-239.92	230.17	268.00	242.90
Large Frame Heifers +1000	35	222.94-251.37	238.98	255.00	233.94
Medium Frame Heifers +1000	39	215.49-242.35	229.33	261.00	233.42
Large & Medium Frame Heifers +1000	74	218.81-247.46	234.16	261.00	231.60
Fed steers, Dairy & Dairy Cross +1250	46	200.51-225.40	218.32	229.00	207.13
Fed heifers, Dairy & Dairy Cross +1000	91	165.69-216.78	199.46	229.00	205.58
Cows - All Weights	1352	128.03-185.28	155.60	228.00	159.03
Bulls - All Weights	103	193.78-220.44	208.76	250.00	210.48

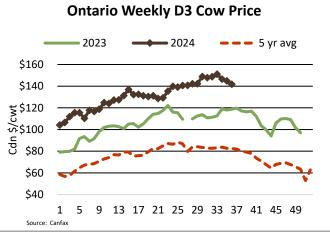
STOCKERS - I	arge and	Medium	Frame
310CKEK3-1	Laige allu	Mediuiii	riaille

STEERS	Volume	Price Range	Average	Тор	Last Week Avg
1000+	989	287.03-316.50	298.08	326.00	307.81
900-999	260	306.72-341.01	323.28	357.00	330.97
800-899	238	324.87-356.70	339.99	371.00	341.79
700-799	184	304.81-382.86	350.60	404.00	347.49
600-699	197	295.72-418.99	371.34	484.00	390.12
500-599	206	329.72-470.70	407.29	520.00	433.97
400-499	112	356.89-478.88	426.57	520.00	459.36
-399	81	344.17-576.98	467.96	990.00	550.28

STOCKERS - L	Large and	Medium I	Frame
--------------	-----------	----------	-------

HEIFERS	Volume	Price Range	Average	Тор	Last Week Avg
+900	263	258.87-291.71	274.96	316.00	274.80
800-899	198	289.59-311.39	301.80	330.00	305.33
700-799	214	287.21-338.48	318.90	360.00	312.84
600-699	209	288.36-388.08	341.29	401.00	334.96
500-599	1120	304.38-411.56	362.95	445.00	361.61
400-499	73	335.10-426.44	380.77	490.00	386.04
300-399	41	320.17-448.77	399.11	487.50	447.51
-299	21	311.90-482.38	422.57	735.00	527.78





At Kawartha Lakes Community Sale Barn: Aug 31, 2024- 105 cows, 5 fed, 7 bulls, 38 veal, 13 stockers

	Price Range	Avg.	Тор
Cows	140.00-185.00	155.90	200.00
Bulls over 1600 lbs	193.00-250.00	220.49	250.00
Veal Calves 600 lbs plus	152.50-227.50	189.75	227.50
Veal Calves 125 lbs & under	375.00-700.00	497.46	900.00

At Denfield Livestock Exchange Inc.: Sep 3, 2024 - 192 Fed Cattle, 12 Veal, 2 Bulls, 68 Cows, 190 Drop Calves.

Price Range	Гор
250.00-257.00	
230.00-249.00	
250.00-257.00	272.00
235.00-249.00	
230.00-238.00	
195.00-207.00	
209.00-209.00	
	250.00-257.00 230.00-249.00 250.00-257.00 235.00-249.00 230.00-238.00 195.00-207.00

At Aylmer Stockyards Inc.: Sep 4, 2024 - 8 Veal, 80 Cows, 48 Fed cattle, 16 Stockers, 4 Bulls

	Price Range	Average	lop
Fed Heifers, dairy & dairy cross 1000+ lbs	150.00-229.00	208.59	229.00
Cows	102.49-218.99	159.40	218.99

#### **ONTARIO STOCKER & FEEDER TRADE**

Stocker sale at Brussels Livestock: Aug 30, 2024 - 891 Stockers

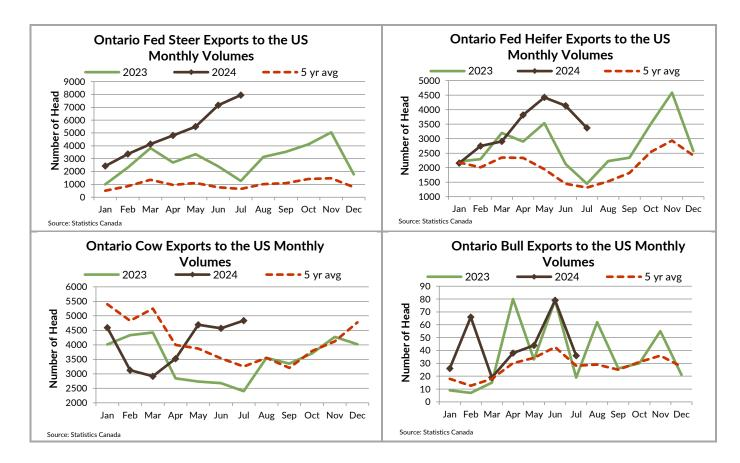
Steers	Price Range	Average	Тор	Heifers	Price Range	Average	Тор
1000+	279.00-311.00	294.12	311.00				
900-999	296.00-324.00	310.54	324.00	900+	271.00-297.00	282.84	316.00
800-899	328.00-344.50	338.38	358.00	800-899	279.00-302.00	292.71	325.00
700-799	329.00-398.50	364.18	400.00	700-799	287.00-345.00	320.38	360.00
600-699	366.00-440.50	401.14	442.50	600-699	280.00-401.00	350.98	401.00
500-599	360.00-475.00	434.95	475.00	500-599	310.00-445.00	386.86	445.00

Stocker sale at Keady Livestock Market: Sep 3, 2024- 706 Stockers

	,		,				
Steers	Price Range	Average	Тор	Heifers	Price Range	Average	Тор
1000+	296.00-306.00	299.67	326.00				
900-999	304.00-330.00	324.68	330.00	900-999	220.00-271.00	248.96	300.00
800-899	361.00-371.00	365.13	371.00	800-899	310.00-330.00	317.56	330.00
700-799	396.00-400.00	397.37	400.00	700-799	332.50-345.00	338.81	345.00
600-699	375.00-467.50	415.74	484.00	600-699	320.00-395.00	358.34	395.00
500-599	417.50-520.00	469.76	520.00	500-599	387.50-435.00	409.58	435.00
				400-499	370.00-457.50	421.04	457.50

	at Community Livest	tock Exchang	e: Sep 3, 20	24: 136 Stocl	kers		
Steers	Price Range	Average	Тор	Heifers	Price Range	Average	Тор
700-799	275.00-357.50	331.40	357.50				
600-699	239.99-420.00	381.99	420.00	600-699	252.49-375.00	324.40	375.00
500-599	400.00-500.00	451.10	500.00	500-599	229.99-425.00	353.50	425.00
400-499	400.00-516.99	481.09	516.99	400-499	350.00-490.00	420.19	490.00
Stocker sale a	at Renfrew Pontiac I	ivestock: Ser	o 3. 2024: 1	32 Stockers			
Steers	Price Range	Average	Top	Heifers	Price Range	Average	Тор
700-799	204.99-385.00	344.49	385.00	,			
600-699	225.00-409.99	364.80	409.99				
500-599	300.00-475.00	415.80	475.00				
400-499	350.00-520.00	456.20	520.00				
399-	354.99-575.00	461.00	575.00	300-399	289.99-487.50	421.60	487.50
Stockersales	at Ontario Livestock	Evchange: S	an 4 2024 -	- 765 Stocker	re.		
Steers	Price Range	Average	ър 4, 2024 - Тор	Heifers	Price Range	Average	Тор
1000+	289.50-325.00	301.08	325.00	Hellers	Frice Kange	Avelage	ТОР
900-999	319.50-357.00	331.87	357.00	900+	263.00-300.00	280.82	300.00
800-899	327.00-366.00	351.00	366.00	800-899	316.00-316.00	316.00	316.00
Stocker sale a	at Ontario Livestock	Exchange: Se	ep 5, 2024 -	- 379 Stocker	'S		
Steers	Price Range	Average	Тор	Heifers	Price Range	Average	Тор
				900+	250.00-282.50	268.75	282.50
800-899	270.00-305.00	298.33	340.00	800-899	230.00-270.00	262.50	317.50
700-799	230.00-330.00	282.11	375.00	700-799	135.00-290.00	234.58	320.00
600-699	210.00-400.00	328.74	445.00	600-699	295.00-400.00	337.26	400.00
500-599	290.00-475.00	379.10	475.00	500-599	330.00-400.00	355.52	400.00
400-499 399-	340.00-460.00 265.00-530.00	404.19 415.77	510.00 530.00	400-499	335.00-460.00	378.93	460.00
377	203.00 300.00	413.77	300.00				
Stocker sale a	at Ontario Stockyaro	ds Inc – Sep 5	, 2024 - 273	3 Stockers			
Steers	Price Range	Average	Тор	Heifers	Price Range	Average	Тор
900-999	235.00-330.00	308.20	330.00				
800-899	222.50-352.50	272.29	367.50	800-899	295.00-314.00	308.85	314.00
700-799	260.00-404.00	342.44	404.00	700-799	295.00-349.00	335.00	349.00
600-699	215.00-357.50	302.92	419.00	600-699	270.00-363.00	321.86	370.00
500-599	300.00-425.00	355.38	435.00	500-599	220.00-398.00	325.36	398.00
400-499	350.00-390.00	363.13	415.00	400-499	230.00-310.00	287.00	340.00
399-	235.00-400.00	315.00	400.00				
	,	\A/FFI/I\\/\'	\/C	I E EVDOD	TC ONTADIO /	IICD A\	
	· ·				TS - ONTARIO (	•	Voor to Dat

## Week ending Aug 24, 2024 Week ending Aug 17, 2024 Year to Date 3,251 3,252 117,266 through Ontario ports to the U.S. Steers & Heifers & Cows 3,157 3,122 113,610 Bulls 94 130 3,656



#### MONTHLY LIVE CATTLE EXPORTS TO THE U.S. FROM ONTARIO (Canfax/Stats Canada)

	July 2024	YTD 2024	Jan 1-Jul 2023	% change from 2023
Steers	7,948	35,305	16,840	110%
Heifers	3,371	23,549	17,716	33%
Cows	4,837	28,259	23,432	21%
Bulls	36	308	242	27%
Feeders	7	219	510	-57%
Total	16.199	87.640	58.740	49%

# LIVE CATTLE - CANADA (AAFC/USDA) IMPORTS Import % change EXPORTS from 2023 YTD San 1- May 31/2024 Live CATTLE - CANADA (AAFC/USDA) Export % change from 2023 YTD Jan 1- Aug 17/24

 Pure bred
 2,196
 -64%
 Processing steers, heifers & cows
 350,818
 21%

 Non-pure bred
 143,450
 7%
 Feeder cattle & calves
 98,724
 -2%

 Bulls
 18,169
 -13%

#### FEDERALLY INSPECTED PROCESSING - Canfax/CBGA

	Week Ending Aug 31, 2024	# of hd change from week ago	YTD	% Change (Week Ago)	% Change (Year Ago)
ONTARIO	10,412	1,227	309,775	13%	-17.1%
CANADA	59,475	1,102	1,994,877	2%	-4.5%
Western Processing	47,339	-264	1,629,168	-1%	-1.9%
Eastern Processing	12,136	1,366	365,709	13%	-14.7%

### AVERAGE CARCASS WEIGHTS - Canfax/CBGA CANADA ONTARIO

Week ending	Steers	Heifers	Steers	Heifers
31-Aug-24	958	840	963	845
24-Aug-24	930	853	968	871
02-Sep-23	933	837	951	843

#### DOMESTIC BEEF PRODUCTION - CANADA (million pounds) (Canfax/CBGA)

	August 31, 2024	Wk ago chg	YTD	YTD chg
Fed	49.0	3.7%	1,544.1	0.3%
Non-Fed	5.2	6.1%	221.9	-11.3%
Total	54.2	3.9%	1,766.0	-1.4%

#### USDA ESTIMATED CATTLE PROCESSING VOLUME

 Week Ending
 Previous Week
 Year Ago

 Sep 7, 2024
 611.000
 559.000

#### QUEBEC ELECTRONIC AUCTION MARKET (F.O.B. THE FEEDLOT)

Price Change from Last Week For the week ending September 5, 2024 403.00-405.25 -0.83

#### ALBERTA DIRECT TRADE

Alberta's direct trade: for the week ending September 5, 2024

**Grand Total** 

 Steers
 Live- FOB
 N/T
 Rail- FOB
 403.25-409.00

 Heifers
 Live- FOB
 N/T
 Rail- FOB
 403.50-409.00

#### U.S. TRADE (U.S. funds)

The U.S. cash cattle trade: for the week ending September 5, 2024

Choice and Select Steers and Heifers: Live 179.00-185.00 Rail 286.00-290.00

#### U.S. BOXED BEEF CUT-OUT VALUES (U.S. funds)

Choice Select 600-900 600-900 Current Five-Day Average 310.36 297.66

#### CANADIAN BEEF EXPORTS Jan 1 – Jun 30/2024 (AAFC)

	Tonnes	% chg	vol chg		Tonnes	% chg	vol chg
<b>United States</b>	185,595	<b>7</b> %	11,513	Mexico	15,440	-7%	-1,211
Japan	26,094	6%	1,549	South Korea	7,684	-8%	-711
Vietnam	5,608	-22%	-1,586	Total	250,456	4%	10,057

#### **BEEF IMPORTS - CANADA (AAFC)**

	Jan 1 – Aug 24, 2024	Last Year Same Time	% Change
United States	66,003	70,802	-7%
Australia	17,909	7,731	132%
New Zealand	15,211	9,890	54%
Uruguay	7,573	7,205	5%
Mexico	7,794	8,022	-3%
Non-CUSMA	46,762	28,766	63%
EU-27 (beef/veal total)	8,219	7,150	15%
Total	169,471	139,566	21%

#### CHICAGO MERCANTILE EXCHANGE

Closing quote	s on futures <b>toda</b>	<b>y</b> were as follows:

Live Cat	tle	-	Feeder	Cattle		Corn		
Oct	175.18	-2.08	Sep	234.30	-2.83	Sep	3.836	-6.2
Dec	174.70	-2.03	Oct	230.95	-3.63	Dec	4.062	-4.4
Feb	175.40	-1.93	Nov	228.03	-3.65	Mar	4.244	-4.6
Apr	177.13	-1.73	Jan	224.60	-3.70	May	4.354	-4.2
Jun	171.60	-1.73	Mar	224.48	-3.70	Jul	4.422	-4.0
Aug	169.68	-1.73	Apr	226.90	-3.65	Sep	4.390	-3.2

Soybeans			Soft Red Winter Wheat			Canadian \$		
	US \$/bu			US \$/bu				
Sep	9.892	-19.0	Sep	5.532	-7.6	Spot	73.72	-0.30
Nov	10.050	-18.4	Dec	5.670	-7.6	Sep	73.77	-0.29
Jan	10.224	-19.0	Mar	5.864	-8.4	Dec	73.96	-0.29
Mar	10.364	-19.0	May	5.980	-8.6	Mar	74.09	-0.31
Jul	10.500	-18.0	Jul	6.030	-9.2	Jun	74.18	-0.31
Aug	10.592	-17.6	Sep	6.150	-8.6	Sep	74.26	-0.33

Beef Farmers of Ontario I Phone: 519.824.0334 I Fax: 519.824.9101 I Email: markets@ontariobeef.com

#### ONTARIO STOCKER & FEEDER SPECIAL FALL SALES

Sep 7	8:30 am	Rainy River Cattlemen's-Stratton	Stockers, Cows and Bulls
Sep 13	11:00 am	Community Livestock Exchange	Quinte Cattlemen's Sale
Sep 14	1:00 pm	Maple Hill Auctions Ltd	Ontario Autumn Simmental Classic
Sep 17	10:00 am	Algoma Co-op Livestock-Thessalon	Yearling Sale-Farmer lots & comingled
Sep 21	11:00 am	Denfield Livestock Exchange	Yearling sale, farm fresh, 80% vacc, Farmer lots & comingled
Sep 25	12:00 pm	Avlmer Stockvards	Fall Stocker sale-in reg sale

#### Comments for the week ending September 5, 2024

Fed steers and heifers sold through auction markets this week at 153 head, were down 168 head from the previous week and 51 head smaller than the same time last year. Fed steers sold from \$221.07-\$239.92/cwt averaging \$230.17/cwt, down \$12.73/cwt from the previous week's trade but \$0.29/cwt above year ago prices. Fed heifers sold from \$218.81-\$247.46 /cwt averaging \$234.16/cwt, up \$2.56/cwt from last week and \$5.92/cwt higher than last year. Auction markets reported, after Labour Day holiday, fed steers and heifers sold on active trade on Tuesday September 3rd.

In Ontario, dressed sales have been reported at \$408/cwt delivered, \$2/cwt lower than the previous week. Light receipts of Eastern Canadian fed cattle have been marketed into the US. Depending on freight and dressing percent, sales to the US are working back to the upper \$240's/cwt FOB feedlot. Eastern Canadian processing is down 15% YTD, weekly numbers from mid-July to mid-August averaged 2.8% above last year but 4% below the five-year average. For week ending August 23<sup>rd</sup> processing was 16.5% below year ago levels and 17% below the five-year average. The drop was driven primarily by steers, down 19% from the previous week.

Cull cow receipts sold through auction markets this week were 1,352 head, down 160 head from last week and down 285 head from last year. Cows were selling from \$128.03-\$185.28/cwt averaging \$155.60/cwt, down \$3.43/cwt from last week and up \$26.41/cwt from last year. Beef cow prices sold from \$141.70-\$189.21/cwt averaging \$165.47/cwt, down \$7.41/cwt from the previous week's trade but \$16.58/cwt above year ago prices. Auction markets reported week on September 3rd, cows sold on a selective demand, quality considered. The P5 Boards have agreed to increase the saleable quota allocated to P5 producers by 1% on September 1, 2024. This is expected to reduce dairy cow receipts for the next while. Eastern Canadian cow processing is down 25% YTD, weekly numbers have averaged 32% below year ago since late July and 25% below the five-year average.

Receipts of 3,406 stocker and feeder cattle sold through Ontario auction markets this week down 608 head from the previous week but 521 head more than the same week last year. Auction markets reported last week stockers continued to sell firm at high prices. On September 3rd, all classes of stocker and feeder cattle sold fully steady. Actual average prices collected this week saw steers from 400-500 lbs trading \$32.79/cwt lower than last week on average, 500-600 lbs down \$26.68/cwt, 600-700 lbs down \$18.78/cwt, 700-800 lbs up \$3.11/cwt, 800-900 lbs were down \$1.80/cwt, steers 900-1000 lbs down \$7.69/cwt and steers 1000 lbs plus averaged \$9.73/cwt weaker than the previous week's weighted average prices. Heifers from 300-400 lbs were down \$48.40/cwt from last week on average, 400-500 lbs down \$5.27/cwt, 500-600 lbs up \$1.34/cwt, 600-700 lbs up \$6.33/cwt, 700-800 lbs up \$6.06/cwt, 800-900 lbs down \$3.53/cwt and heifers 900 lbs and over averaged \$0.16/cwt stronger than the previous week's weighted average prices.

The Quebec electronic market this week sold at \$403.00-\$405.25/cwt dressed on a picked-up basis, which is down \$0.83/cwt from the previous week's trade on average.

Alberta fed trade last week saw light trade reported with weighted average fed prices averaging in the mid \$240's/cwt, \$2/cwt lower than the previous week. After the Labour Day holiday on Wednesday September 4th, light trade developed with dressed sales and bids reported from \$406-410/cwt delivered, \$2-3/cwt lower than the previous week. On the same day, the Bank of Canada cut its benchmark interest rate by 25 basis points. This was the third consecutive interest rate cut. For the month of August, the 850 lb (steer) feeder cash-to-futures basis averaged +\$5.51/cwt, stronger than last year and the five-year average. September is traditionally when we see the strongest feeder basis of the entire year. For the month of August, YTD B4 grade cattle are 33% larger than a year ago. Western Canadian cattle grading B4 has been historically large.

The U.S. cash cattle trade last week saw dressed sales in the Northern feeding states were at \$292/cwt, while live sales were at mostly \$184/cwt, both live and dressed sales are \$1/cwt lower than previous weeks weighted average prices. Sales in Texas and Kansas were at \$183/cwt, fully steady. The Northern US has seen a significant basis shift over the past month, going from +\$11/cwt to -\$1/cwt last week. Light trade was reported in Kansas on September 4th with live sales marked at \$180/cwt, \$3/cwt lower than the previous week. On September 5th, cattle in Texas and Kansas are trading at \$181/cwt. Dressed bids in Nebraska have been reported from \$286-288/cwt, \$4/cwt weaker. Live and feeder cattle contracts are under pressure. According to a couple new sources, contracts for longshore workers on the East and Gulf coast are set to expire at the end of September.

In U.S., for the week ending August 17th, US beef cow processing was just over 47,000 head, 25% lower than last year. For the middle of August, this is the smallest beef cow processing since 2016. YTD beef cow processing is 16% lower than last year while dairy cow processing is down 14%. US steer carcass weights increased 6 lbs to average 931 lbs, carcass weights are 11 lbs shy of their record highs set back last year. Corn futures have rallied on good export sales and lower crop condition ratings. From their lows on August 26th, the December contract has rallied 15 cents per bushel. US cutouts softened a modest 2% this week, Choice closing at \$308.66/cwt with Select at \$296.19/cwt. Boxed beef load counts on the spot market 0-21 days' delivery was up 10% compared to the previous week.