



WEEKLY MARKET INFORMATION REPORT – FOR THE WEEK ENDING THURSDAY AUGUST 29, 2024

The following information is collected from various sources and disseminated by Beef Farmers of Ontario.

ONTARIO DIRECT TO PACKER RAILGRADE CATTLE TRADE

Prices are on a carcass weight basis before grade and weight discounts:

A Grade Steers 410.00 A Grade Heifers 410.00

ONTARIO LIVE CATTLE TRADE

~ · ·						•	•
Ontario	auction s	ales this v	week saw	weighted	average	price range	es for:

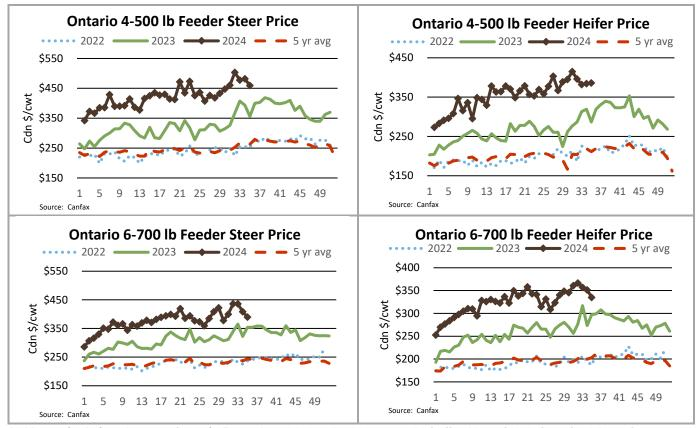
FED CATTLE	Volume	Price Range	Average	Тор	Last Week Avg
Large Frame Steers +1250	133	239.26-256.49	247.25	262.00	249.46
Medium Frame Steers +1250	66	220.03-236.73	229.79	258.00	241.29
Large & Medium Frame Steers +1250	199	233.23-254.17	242.90	262.00	245.58
Large Frame Heifers +1000	48	225.40-241.05	233.94	282.50	228.06
Medium Frame Heifers +1000	74	220.72-245.60	233.42	267.00	232.70
Large & Medium Frame Heifers +1000	122	220.73-242.57	231.60	282.50	230.63
Fed steers, Dairy & Dairy Cross +1250	23	172.91-223.48	207.13	229.00	216.20
Fed heifers, Dairy & Dairy Cross +1000	58	187.73-220.37	205.58	227.50	205.78
Cows - All Weights	1512	130.73-190.65	159.03	285.87	162.19
Bulls - All Weights	127	189.69-232.74	210.48	341.25	209.10

STOCKERS -	l arge and	Medium	Frame
JIOCKERS -	Lai et aiiu	IVICUIUIII	rianic

STEERS	Volume	Price Range	Average	Тор	Last Week Avg
1000+	765	293.68-322.03	307.81	327.00	307.34
900-999	606	317.56-344.86	330.97	350.50	329.98
800-899	363	318.19-358.72	341.79	380.00	341.81
700-799	260	307.85-384.27	347.49	450.00	375.62
600-699	344	325.52-438.57	390.12	485.00	408.93
500-599	271	377.17-485.14	433.97	530.00	436.34
400-499	173	400.65-512.31	459.36	590.00	481.75
-399	97	404.23-648.40	550.28	1000.00	523.82

STOCKERS - Large and	d Medium Frame
----------------------	----------------

HEIFERS	Volume	Price Range	Average	Тор	Last Week Avg
+900	262	262.21-292.62	274.80	319.50	299.06
800-899	189	276.84-321.81	305.33	335.00	312.58
700-799	192	290.00-344.90	312.84	367.50	330.01
600-699	206	287.90-371.55	334.96	410.00	351.49
500-599	146	294.09-414.23	361.61	480.00	371.60
400-499	96	335.78-429.06	386.04	470.00	384.54
300-399	38	394.08-476.38	447.51	550.00	365.43
-299	9	424.44-597.78	527.78	755.00	401.80



At Kawartha Lakes Community Sale Barn: Aug 24, 2024 - 108 cows, 12 bulls, 61 veal, 3 fed cattle, 26 stockers

	Price Kange	Avg.	тор
Cows	135.00-194.00	156.47	217.50
Veal Calves 600 lbs plus	190.00-272.50	228.49	272.50
Veal Calves 125 lbs & under	450.00-775.00	521.11	800.00

At Denfield Livestock Exchange Inc.: Aug 27, 2024 – 144 Fed Cattle, 7 Veal, 3 Bulls, 32 Cows, 157 Drop Calves.

	Price Range	Тор
Choice Steer	258.00-268.50	
Good Steer	250.00-256.00	
Choice Heifers	257.00-270.00	
Good Heifer	242.00-256.50	
Veal	231.00-245.00	
Cows	180.00-220.00	
Bulls	198.00-213.00	

At Aylmer Stockyards Inc.: Aug 28, 2024 - 38 Veal, 120 Cows, 31 Fed cattle, 93 Stockers, 4 Bulls

	Price Range	Average	тор
Fed Heifers, dairy & dairy cross 1000+ lbs	200.99-224.00	216.69	224.00
Cows	102.00-227.99	168.19	227.99
Veal calves 600 lbs +	198.99-307.50	248.60	307.50

ONTARIO STOCKER & FEEDER TRADE

Stocker sale at Brussels Livestock: Aug 23, 2024 - 972 Stockers

Steers	Price Range	Average	Тор	Heifers	Price Range	Average	Тор
1000+	289.00-318.00	301.83	321.00				
900-999	310.00-331.00	322.67	331.00	900+	273.00-295.00	281.55	319.50
800-899	316.00-353.00	338.39	353.00	800-899	305.00-329.00	317.55	329.00
700-799	315.00-380.00	343.67	450.00	700-799	267.00-355.00	311.63	355.00
600-699	345.00-462.00	406.69	462.00	600-699	295.00-361.00	327.32	361.00
500-599	375.00-482.00	456.97	482.00	500-599	255.00-377.00	331.96	405.00
400-499	370.00-445.00	415.00	482.50	400-499	395.00-426.00	413.62	450.00

Stocker sale	at Keady Livestock N	Market: Aug 2	27, 2024- 1,	003 Stockers			
Steers	Price Range	Average	Top	Heifers	Price Range	Average	Тор
1000+	301.00-327.00	316.41	327.00	-	· ·	J	-
900-999	325.00-349.50	335.94	349.50				
800-899	341.00-380.00	363.42	380.00	800-899	285.00-300.00	287.81	310.00
700-799	340.00-407.00	386.04	407.00	700-799	355.00-367.50	358.26	367.50
600-699	350.00-480.00	434.71	480.00	600-699	310.00-405.00	363.53	405.00
500-599	480.00-522.00	494.58	522.00	500-577	365.00-480.00	443.33	480.00
300-377	400.00-322.00	474.50	322.00	400-499	245.00-405.00	327.73	405.00
				400-477	243.00-403.00	327.73	403.00
	at Community Lives	tock Exchang	e: Aug 27, 2	2024: 137 Sto	ockers		
Steers	Price Range	Average	Тор	Heifers	Price Range	Average	Тор
700-799	250.00-352.49	324.10	352.49				
600-699	320.00-440.00	398.70	440.00	600-699	310.00-395.00	373.79	395.00
500-599	329.99-483.49	447.40	483.49	500-599	239.99-422.49	348.89	422.49
400-499	404.99-504.99	473.00	504.99				
Stocker sale	at Renfrew Pontiac I	ivestock: Au	~ 27 202 <i>4</i> +	116 Stockers			
Steers	Price Range	Average	Top	Heifers	Price Range	Average	Тор
600-699	260.00-445.00	394.09	445.00	Hellers	File Kalige	Average	ТОР
	375.00-465.00	424.39		500-599	260.00-415.00	365.70	415.00
500-599			465.00	300-399	200.00-415.00	365.70	415.00
400-499	354.99-529.99	439.29	529.99				
399-	425.00-575.00	518.49	575.00				
Stocker sale	at Ontario Livestock	Exchange: A	ug 28, 2024	- 515 Stock	ers		
Steers	Price Range	Average	Тор	Heifers	Price Range	Average	Тор
1000+	297.00-324.00	310.22	324.00				
900-999	319.50-350.50	334.88	350.50	900+			
900-999 800-899	319.50-350.50 351.00-359.00	334.88 352.91	350.50 359.00	900+			
800-899	351.00-359.00	352.91	359.00		Stockers		
800-899 Stocker sale	351.00-359.00 at Vankleek Hill Live	352.91 estock Exchan	359.00 ge: Aug 28	, 2024 - 222		Average	Ton
800-899 Stocker sale Steers	351.00-359.00 at Vankleek Hill Live Price Range	352.91 estock Exchan Average	359.00 ge: Aug 28, Top	, 2024 – 222 Heifers	Price Range	Average	Top 342 50
800-899 Stocker sale Steers 700-799	351.00-359.00 at Vankleek Hill Live Price Range 295.00-405.00	352.91 estock Exchan Average 343.42	359.00 ge: Aug 28, Top 405.00	, 2024 - 222 Heifers 700-799	Price Range 272.50-342.50	298.25	342.50
800-899 Stocker sale Steers	351.00-359.00 at Vankleek Hill Live Price Range	352.91 estock Exchan Average	359.00 ge: Aug 28, Top	, 2024 – 222 Heifers	Price Range	_	
800-899 Stocker sale Steers 700-799 600-699 500-599	351.00-359.00 at Vankleek Hill Live Price Range 295.00-405.00 320.00-433.00 342.50-530.00	352.91 estock Exchan Average 343.42 378.86 423.85	359.00 ge: Aug 28, Top 405.00 455.00 530.00	Heifers 700-799 600-699 500-599	Price Range 272.50-342.50 280.00-372.50 280.00-390.00	298.25 327.29	342.50 372.50
800-899 Stocker sale	351.00-359.00 at Vankleek Hill Live Price Range 295.00-405.00 320.00-433.00 342.50-530.00 at Ontario Livestock	352.91 estock Exchan Average 343.42 378.86 423.85	359.00 ge: Aug 28, Top 405.00 455.00 530.00 ug 29, 2024	2024 - 222 Heifers 700-799 600-699 500-599	Price Range 272.50-342.50 280.00-372.50 280.00-390.00 ers	298.25 327.29 321.29	342.50 372.50 390.00
800-899 Stocker sale	351.00-359.00 at Vankleek Hill Live Price Range 295.00-405.00 320.00-433.00 342.50-530.00 at Ontario Livestock Price Range	352.91 estock Exchan Average 343.42 378.86 423.85 Exchange: A Average	359.00 ge: Aug 28, Top 405.00 455.00 530.00 ug 29, 2024 Top	Heifers 700-799 600-699 500-599	Price Range 272.50-342.50 280.00-372.50 280.00-390.00	298.25 327.29	342.50 372.50
800-899 Stocker sale	351.00-359.00 at Vankleek Hill Live Price Range 295.00-405.00 320.00-433.00 342.50-530.00 at Ontario Livestock Price Range 250.00-295.00	352.91 estock Exchan	359.00 ge: Aug 28,	Heifers 700-799 600-699 500-599 7 587 Stock Heifers	Price Range 272.50-342.50 280.00-372.50 280.00-390.00 ers Price Range	298.25 327.29 321.29 Average	342.50 372.50 390.00
800-899 Stocker sale	351.00-359.00 at Vankleek Hill Live Price Range 295.00-405.00 320.00-433.00 342.50-530.00 at Ontario Livestock Price Range 250.00-295.00 227.50-320.00	352.91 estock Exchan	359.00 ge: Aug 28, Top 405.00 455.00 530.00 ug 29, 2024 Top 295.00 320.00	Heifers 700-799 600-699 500-599 7 - 587 Stock Heifers	Price Range 272.50-342.50 280.00-372.50 280.00-390.00 ers Price Range	298.25 327.29 321.29 Average 238.13	342.50 372.50 390.00 Top 287.50
800-899 Stocker sale	351.00-359.00 at Vankleek Hill Live Price Range 295.00-405.00 320.00-433.00 342.50-530.00 at Ontario Livestock Price Range 250.00-295.00 227.50-320.00 255.00-317.50	352.91 estock Exchan	359.00 ge: Aug 28,	Heifers 700-799 600-699 500-599 7 - 587 Stock Heifers 900+ 800-899	Price Range 272.50-342.50 280.00-372.50 280.00-390.00 ers Price Range 190.00-287.50 255.00-335.00	298.25 327.29 321.29 Average 238.13 306.10	342.50 372.50 390.00 Top 287.50 335.00
800-899 Stocker sale	351.00-359.00 at Vankleek Hill Live Price Range 295.00-405.00 320.00-433.00 342.50-530.00 at Ontario Livestock Price Range 250.00-295.00 227.50-320.00	352.91 estock Exchan	359.00 ge: Aug 28, Top 405.00 455.00 530.00 ug 29, 2024 Top 295.00 320.00	Heifers 700-799 600-699 500-599 7 - 587 Stock Heifers	Price Range 272.50-342.50 280.00-372.50 280.00-390.00 ers Price Range	298.25 327.29 321.29 Average 238.13	342.50 372.50 390.00 Top 287.50
800-899 Stocker sale	351.00-359.00 at Vankleek Hill Live Price Range 295.00-405.00 320.00-433.00 342.50-530.00 at Ontario Livestock Price Range 250.00-295.00 227.50-320.00 255.00-317.50	352.91 estock Exchan	359.00 ge: Aug 28, Top 405.00 455.00 530.00 ug 29, 2024 Top 295.00 320.00 345.00	Heifers 700-799 600-699 500-599 7 - 587 Stock Heifers 900+ 800-899	Price Range 272.50-342.50 280.00-372.50 280.00-390.00 ers Price Range 190.00-287.50 255.00-335.00	298.25 327.29 321.29 Average 238.13 306.10	342.50 372.50 390.00 Top 287.50 335.00
Stocker sale Steers 700-799 600-699 500-599 Stocker sale Steers 1000+ 900-999 800-899 700-799	351.00-359.00 at Vankleek Hill Live Price Range 295.00-405.00 320.00-433.00 342.50-530.00 at Ontario Livestock Price Range 250.00-295.00 227.50-320.00 255.00-317.50 290.00-377.50	352.91 estock Exchan Average 343.42 378.86 423.85 Exchange: A Average 267.14 272.73 289.60 328.75	359.00 ge: Aug 28,	Heifers 700-799 600-699 500-599 - 587 Stock Heifers 900+ 800-899 700-799	Price Range 272.50-342.50 280.00-372.50 280.00-390.00 ers Price Range 190.00-287.50 255.00-335.00 245.00-325.00	298.25 327.29 321.29 Average 238.13 306.10 276.33	342.50 372.50 390.00 Top 287.50 335.00 357.50
800-899 Stocker sale	351.00-359.00 at Vankleek Hill Live Price Range 295.00-405.00 320.00-433.00 342.50-530.00 at Ontario Livestock Price Range 250.00-295.00 227.50-320.00 255.00-317.50 290.00-377.50 275.00-415.00	352.91 estock Exchan Average 343.42 378.86 423.85 Exchange: A Average 267.14 272.73 289.60 328.75 340.06	359.00 ge: Aug 28, Top 405.00 455.00 530.00 ug 29, 2024 Top 295.00 320.00 345.00 377.50 420.00	Heifers 700-799 600-699 500-599 - 587 Stock Heifers 900+ 800-899 700-799 600-699	Price Range 272.50-342.50 280.00-372.50 280.00-390.00 ers Price Range 190.00-287.50 255.00-335.00 245.00-325.00 240.00-350.00	298.25 327.29 321.29 Average 238.13 306.10 276.33 302.07	342.50 372.50 390.00 Top 287.50 335.00 357.50 410.00
800-899 Stocker sale	351.00-359.00 at Vankleek Hill Live Price Range 295.00-405.00 320.00-433.00 342.50-530.00 at Ontario Livestock Price Range 250.00-295.00 227.50-320.00 255.00-317.50 290.00-377.50 275.00-415.00 335.00-500.00	352.91 estock Exchan	359.00 ge: Aug 28,	Heifers 700-799 600-699 500-599 - 587 Stock Heifers 900+ 800-899 700-799 600-699 500-599	Price Range 272.50-342.50 280.00-372.50 280.00-390.00 ers Price Range 190.00-287.50 255.00-335.00 245.00-325.00 240.00-350.00 305.00-415.00	298.25 327.29 321.29 Average 238.13 306.10 276.33 302.07 364.26	342.50 372.50 390.00 Top 287.50 335.00 357.50 410.00 445.00
800-899 Stocker sale	351.00-359.00 at Vankleek Hill Live Price Range 295.00-405.00 320.00-433.00 342.50-530.00 at Ontario Livestock Price Range 250.00-295.00 227.50-320.00 255.00-317.50 290.00-377.50 275.00-415.00 335.00-500.00 425.00-575.00 430.00-630.00	352.91 estock Exchan Average 343.42 378.86 423.85 Exchange: A Average 267.14 272.73 289.60 328.75 340.06 411.78 509.33 547.27	359.00 ge: Aug 28,	Heifers 700-799 600-699 500-599 1 - 587 Stock Heifers 900+ 800-899 700-799 600-699 500-599 400-499 300-399	Price Range 272.50-342.50 280.00-372.50 280.00-390.00 ers Price Range 190.00-287.50 255.00-335.00 245.00-325.00 240.00-350.00 305.00-415.00 340.00-425.00	298.25 327.29 321.29 Average 238.13 306.10 276.33 302.07 364.26 382.06	342.50 372.50 390.00 Top 287.50 335.00 357.50 410.00 445.00 470.00
800-899 Stocker sale	351.00-359.00 at Vankleek Hill Live Price Range 295.00-405.00 320.00-433.00 342.50-530.00 at Ontario Livestock Price Range 250.00-295.00 227.50-320.00 255.00-317.50 290.00-377.50 275.00-415.00 335.00-500.00 425.00-575.00 430.00-630.00 at Ontario Stockyard	352.91 estock Exchan Average 343.42 378.86 423.85 Exchange: A Average 267.14 272.73 289.60 328.75 340.06 411.78 509.33 547.27 ds Inc - Aug 2	359.00 ge: Aug 28, Top 405.00 455.00 530.00 ug 29, 2024 Top 295.00 320.00 345.00 377.50 420.00 510.00 590.00 700.00	Heifers 700-799 600-699 500-599 1 - 587 Stock Heifers 900+ 800-899 700-799 600-699 500-599 400-499 300-399 04 Stockers	Price Range 272.50-342.50 280.00-372.50 280.00-390.00 ers Price Range 190.00-287.50 255.00-335.00 245.00-325.00 240.00-350.00 305.00-415.00 340.00-425.00 410.00-525.00	298.25 327.29 321.29 Average 238.13 306.10 276.33 302.07 364.26 382.06 484.23	342.50 372.50 390.00 Top 287.50 335.00 357.50 410.00 445.00 470.00 550.00
800-899 Stocker sale	351.00-359.00 at Vankleek Hill Live Price Range 295.00-405.00 320.00-433.00 342.50-530.00 at Ontario Livestock Price Range 250.00-295.00 227.50-320.00 255.00-317.50 290.00-377.50 275.00-415.00 335.00-500.00 425.00-575.00 430.00-630.00 at Ontario Stockyard Price Range	352.91 estock Exchan Average 343.42 378.86 423.85 Exchange: A Average 267.14 272.73 289.60 328.75 340.06 411.78 509.33 547.27 ds Inc - Aug 2 Average	359.00 ge: Aug 28, Top 405.00 455.00 530.00 ug 29, 2024 Top 295.00 320.00 345.00 377.50 420.00 510.00 590.00 700.00	Heifers 700-799 600-699 500-599 - 587 Stock Heifers 900+ 800-899 700-799 600-699 500-599 400-499 300-399 04 Stockers Heifers	Price Range 272.50-342.50 280.00-372.50 280.00-390.00 ers Price Range 190.00-287.50 255.00-335.00 245.00-325.00 240.00-350.00 305.00-415.00 340.00-425.00 410.00-525.00 Price Range	298.25 327.29 321.29 Average 238.13 306.10 276.33 302.07 364.26 382.06 484.23	342.50 372.50 390.00 Top 287.50 335.00 357.50 410.00 445.00 470.00 550.00
800-899 Stocker sale	351.00-359.00 at Vankleek Hill Live Price Range 295.00-405.00 320.00-433.00 342.50-530.00 at Ontario Livestock Price Range 250.00-295.00 227.50-320.00 255.00-317.50 290.00-377.50 275.00-415.00 335.00-500.00 425.00-575.00 430.00-630.00 at Ontario Stockyard Price Range 317.50-368.00	352.91 estock Exchan	359.00 ge: Aug 28, Top 405.00 455.00 530.00 ug 29, 2024 Top 295.00 320.00 345.00 377.50 420.00 510.00 590.00 700.00 29, 2024 - 3 Top 368.00	Heifers 700-799 600-699 500-599 1 - 587 Stock Heifers 900+ 800-899 700-799 600-699 500-599 400-499 300-399 04 Stockers Heifers 800-899	Price Range 272.50-342.50 280.00-372.50 280.00-390.00 ers Price Range 190.00-287.50 255.00-335.00 245.00-325.00 240.00-350.00 305.00-415.00 340.00-425.00 410.00-525.00 Price Range 285.00-310.00	298.25 327.29 321.29 Average 238.13 306.10 276.33 302.07 364.26 382.06 484.23 Average 302.00	342.50 372.50 390.00 Top 287.50 335.00 357.50 410.00 445.00 470.00 550.00 Top 310.00
800-899 Stocker sale	351.00-359.00 at Vankleek Hill Live Price Range 295.00-405.00 320.00-433.00 342.50-530.00 at Ontario Livestock Price Range 250.00-295.00 227.50-320.00 255.00-317.50 290.00-377.50 275.00-415.00 335.00-500.00 425.00-575.00 430.00-630.00 at Ontario Stockyare Price Range 317.50-368.00 347.50-380.00	352.91 estock Exchan Average 343.42 378.86 423.85 Exchange: A Average 267.14 272.73 289.60 328.75 340.06 411.78 509.33 547.27 ds Inc - Aug 2 Average 354.79 357.33	359.00 ge: Aug 28, Top 405.00 455.00 530.00 ug 29, 2024 Top 295.00 320.00 345.00 377.50 420.00 590.00 700.00 19, 2024 - 3 Top 368.00 387.50	Heifers 700-799 600-699 500-599 - 587 Stock Heifers 900+ 800-899 700-799 600-699 500-599 400-499 300-399 04 Stockers Heifers 800-899 700-799	Price Range 272.50-342.50 280.00-372.50 280.00-390.00 ers Price Range 190.00-287.50 255.00-335.00 245.00-325.00 240.00-350.00 305.00-415.00 340.00-425.00 410.00-525.00 Price Range 285.00-310.00 290.00-337.50	298.25 327.29 321.29 Average 238.13 306.10 276.33 302.07 364.26 382.06 484.23 Average 302.00 309.62	342.50 372.50 390.00 Top 287.50 335.00 357.50 410.00 445.00 470.00 550.00 Top 310.00 337.50
800-899 Stocker sale	351.00-359.00 at Vankleek Hill Live Price Range 295.00-405.00 320.00-433.00 342.50-530.00 at Ontario Livestock Price Range 250.00-295.00 227.50-320.00 255.00-317.50 290.00-377.50 275.00-415.00 335.00-500.00 425.00-575.00 430.00-630.00 at Ontario Stockyaro Price Range 317.50-368.00 347.50-380.00 340.00-395.00	352.91 estock Exchan Average 343.42 378.86 423.85 Exchange: A Average 267.14 272.73 289.60 328.75 340.06 411.78 509.33 547.27 ds Inc - Aug 2 Average 354.79 357.33 369.04	359.00 ge: Aug 28, Top 405.00 455.00 530.00 ug 29, 2024 Top 295.00 320.00 345.00 377.50 420.00 590.00 700.00 29, 2024 - 3 Top 368.00 387.50 415.00	Heifers 700-799 600-699 500-599 - 587 Stock Heifers 900+ 800-899 700-799 600-699 500-399 04 Stockers Heifers 800-899 700-799 600-699	Price Range 272.50-342.50 280.00-372.50 280.00-390.00 ers Price Range 190.00-287.50 255.00-335.00 245.00-325.00 240.00-350.00 305.00-415.00 340.00-425.00 410.00-525.00 Price Range 285.00-310.00 290.00-337.50 312.50-360.00	298.25 327.29 321.29 Average 238.13 306.10 276.33 302.07 364.26 382.06 484.23 Average 302.00 309.62 335.71	342.50 372.50 390.00 Top 287.50 335.00 357.50 410.00 445.00 470.00 550.00 Top 310.00 337.50 372.50
800-899 Stocker sale	351.00-359.00 at Vankleek Hill Live Price Range 295.00-405.00 320.00-433.00 342.50-530.00 at Ontario Livestock Price Range 250.00-295.00 227.50-320.00 255.00-317.50 290.00-377.50 275.00-415.00 335.00-500.00 425.00-575.00 430.00-630.00 at Ontario Stockyare Price Range 317.50-368.00 347.50-380.00	352.91 estock Exchan Average 343.42 378.86 423.85 Exchange: A Average 267.14 272.73 289.60 328.75 340.06 411.78 509.33 547.27 ds Inc - Aug 2 Average 354.79 357.33	359.00 ge: Aug 28, Top 405.00 455.00 530.00 ug 29, 2024 Top 295.00 320.00 345.00 377.50 420.00 590.00 700.00 19, 2024 - 3 Top 368.00 387.50	Heifers 700-799 600-699 500-599 - 587 Stock Heifers 900+ 800-899 700-799 600-699 500-599 400-499 300-399 04 Stockers Heifers 800-899 700-799	Price Range 272.50-342.50 280.00-372.50 280.00-390.00 ers Price Range 190.00-287.50 255.00-335.00 245.00-325.00 240.00-350.00 305.00-415.00 340.00-425.00 410.00-525.00 Price Range 285.00-310.00 290.00-337.50	298.25 327.29 321.29 Average 238.13 306.10 276.33 302.07 364.26 382.06 484.23 Average 302.00 309.62	342.50 372.50 390.00 Top 287.50 335.00 357.50 410.00 445.00 470.00 550.00 Top 310.00 337.50

WEEKLY LIVE CATTLE EXPORTS - ONTARIO (USDA)

	Week ending Aug 17, 2024	Week ending Aug 10, 2024	Year to Date
Total live slaughter cattle exported	3,252	3,327	114,015
through Ontario ports to the U.S.			
Steers & Heifers & Cows	3,122	3,216	110,453
Bulls	130	111	3.562

LIVE CATTLE - CANADA (AAFC/USDA)

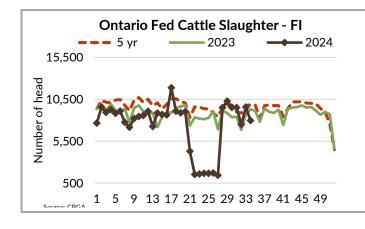
IMPORTS		Import % change from 2023 YTD			Export % change from
Jan 1- May 31/20 Pure bred)24 2.196	-64%	Jan 1- Aug 3/24 Processing steers, heifers & cows	341.121	2023 YTD 22%
Non-pure bred	143,450	7%	Feeder cattle & calves	96,917	0%
			Bulls	17,202	-13%

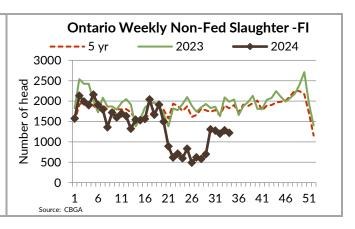
FEDERALLY INSPECTED PROCESSING - Canfax/CBGA

	I ED EIV (EEI II (OI E	-01101110	Garrian, GD		
	Week Ending Aug 24, 2024	# of hd change from week ago	YTD	% Change (Week Ago)	% Change (Year Ago)
ONTARIO	10,857	2,159	290,178	25%	-17.4%
CANADA	58,373	-1,350	1,935,402	-2%	-4.5%
Western Processing	47,603	192	1,581,829	0%	-1.8%
Eastern Processing	10,770	-1,542	353,573	-13%	-15.0%

AVERAGE CARCASS WEIGHTS – Canfax/CBGA CANADA ONTARIO

Week ending	Steers	Heifers	Steers	Heifers
24-Aug-24	930	853	968	871
17-Aug-24	926	834	977	856
26-Aug-23	920	837	944	822





DOMESTIC BEEF PRODUCTION - CANADA (million pounds) (Canfax/CBGA)

	Aug 24, 2024	Wk ago chg	YTD	YTD chg
Fed	47.3	-1.2%	1,495.8	0.2%
Non-Fed	4.9	0.3%	216.7	-10.9%
Total	52.2	-1.1%	1,712.5	-1.3%

USDA ESTIMATED CATTLE PROCESSING VOLUME

Week Ending Aug 29, 2024 Previous Week

Year Ago

Grand Total

611,000

608,000

631,000

QUEBEC ELECTRONIC AUCTION MARKET (F.O.B. THE FEEDLOT)

Price

Change from Last Week

For the week ending August 29, 2024

404.75

-10.25

ALBERTA DIRECT TRADE

Alberta's direct trade: for the week ending August 29, 2024

 Steers
 Live- FOB
 248.50-248.50
 Rail- FOB
 405.25-411.50

 Heifers
 Live- FOB
 246.50-246.50
 Rail- FOB
 405.25-411.50

U.S. TRADE (U.S. funds)

The U.S. cash cattle trade: for the week ending August 29, 2024

Choice and Select Steers and Heifers: Live 180.00-186.00

Rail 288.00-293.00

U.S. BOXED BEEF CUT-OUT VALUES (U.S. funds)

Choice Select 600-900 600-900

Current Five-Day Average

312.33

318.94

CANADIAN BEEF EXPORTS Jan 1 - Jun 30/2024 (AAFC)

	Tonnes	% chg	vol chg		Tonnes	% chg	vol chg
United States	185,595	7 %	11,513	Mexico	15,440	-7%	-1,211
Japan	26,094	6%	1,549	South Korea	7,684	-8%	-711
Vietnam	5,608	-22%	-1,586	Total	250,456	4%	10,057

BEEF IMPORTS - CANADA (AAFC)

	Jan 1 – Aug 10, 2024	Last Year Same Time	% Change
United States	65,450	68,794	-5%
Australia	17,805	7,235	146%
New Zealand	15,032	8,825	70%
Uruguay	7,537	7,101	6%
Mexico	7,794	7,643	2%
Non-CUSMA	46,510	27,024	72%
EU-27 (beef/veal total)	8,219	6,799	21%
Total	168,347	133,421	26%

CHICAGO MERCANTILE EXCHANGE

Closing quotes on futures *today* were as follows:

Live Cattle	!	,	Feeder	Cattle		Corn		
Aug	185.85	+0.98	Sep	240.48	+0.98	Sep	3.780	+6.2
Oct	178.60	+0.70	Oct	237.75	+1.08	Dec	4.010	+5.0
Dec	177.55	+0.85	Nov	235.25	+0.85	Mar	4.190	+5.0
Feb	178.45	+1.05	Jan	232.25	+0.78	May	4.282	+4.2
Apr	180.18	+0.95	Mar	232.50	+0.63	Jul	4.342	+3.6
Jun	174.45	+1.05	Apr	234.83	+0.50	Sep	4.330	+3.4

Soybeans			Soft Red Winter Wheat		at	Canadia		
	US \$/bu			US \$/bu				
Sep	9.820	+8.2	Sep	5.326	+7.6	Spot	74.15	-0.05
Nov	10.000	+7.4	Dec	5.514	+2.6	Sep	74.18	-0.08
Jan	10.170	+8.2	Mar	5.722	+3.2	Dec	74.37	-0.07
Mar	10.316	+8.6	May	5.836	+3.4	Mar	74.52	-0.07
Jul	10.452	+8.4	Jul	5.896	+4.0	Jun	74.63	-0.07
Aug	10.544	+7.4	Sep	6.014	+4.4	Sep	74.72	-0.07

Beef Farmers of Ontario I Phone: 519.824.0334 I Fax: 519.824.9101 I Email: markets@ontariobeef.com

ONTARIO STOCKER & FEEDER SPECIAL FALL SALES

Aug 31	5:00 pm	Maple Hill Auctions Ltd	Autumn Angus Classic
Sep 6	7:00 pm	Cargill Auction Market	Char. & Exotic Yearlings
Sep 7	8:30 am	Rainy River Cattlemen's-Stratton	Stockers, Cows and Bulls
Sep 13	11:00 am	Community Livestock Exchange	Quinte Cattlemen's Sale
Sep 14	1:00 pm	Maple Hill Auctions Ltd	Ontario Autumn Simmental Classic
Sep 17	10:00 am	Algoma Co-op Livestock-Thessalon	Yearling Sale-Farmer lots & comingled

Comments for the week ending August 29, 2024

Fed steers and heifers sold through auction markets this week at 321 head, were up 44 head from the previous week but 22 head smaller than the same time last year. Fed steers sold from \$233.23-\$254.17/cwt averaging \$242.90/cwt, down \$2.68/cwt from the previous week's trade but \$7.81/cwt above year ago prices. Fed heifers sold from \$220.73-\$242.57/cwt, averaging \$231.60/cwt, up \$0.97/cwt from last week and \$0.09/cwt higher than last year. Auction markets on August 27th reported fed steers and heifers sold on an easier market with quality considered. On August 29th, fed steers and heifers sold \$3.00-\$4.00 lower.

In Ontario, this week dressed sales were reported at \$410/cwt delivered, \$15/cwt lower than the previous week. Cattle are being booked for the week of September 3rd and 9th delivery. This is the first drop after seven weeks of being steady to stronger. For the week ending August 17th, Eastern fed cattle and cow exports to the US were 3,122 head, down from 5,077 head the last week of June, but remain 27% above last year.

Cull cow receipts sold through auction markets this week were 1,512 head, up 139 head from last week but down 717 head from last year. Cows were selling from \$130.73-\$190.65/cwt averaging \$159.03/cwt, down \$3.16/cwt from last week but up \$29.22/cwt from last year. Auction markets reported cows and bulls sold steady on August 27th. On August 28th, cows sold actively on a steady market. Beef cow sold from \$142.33-\$201.17/cwt, averaging \$172.88/cwt, down \$6.98/cwt from the previous week's trade but \$29.66/cwt above year ago prices. For the middle of August, Eastern Canadian cow processing was the lowest since 2016. According to the July 1st cattle inventory report, beef cows in Ontario were reported at 223,000 head, down 0.9% compared to last year. Beef heifers kept back for breeding were up 3% from last year.

Receipts of 4,014 stocker and feeder cattle sold through Ontario auction markets this week up 1,242 head from the previous week and 725 head more than the same week last year. Auction markets reported last week stockers sold on a steady market with quality considered. On August 29th, stockers continued to sell firm at high prices and feeder steer sold on a steady trade. Actual average prices collected this week saw steers from 400-500 lbs trading \$22.39/cwt lower than last week on average, 500-600 lbs down \$2.37/cwt, 600-700 lbs down \$18.81/cwt, 700-800 lbs down \$2.37/cwt, 800-900 lbs were down \$0.02/cwt, steers 900-1000 lbs up \$0.99/cwt and steers 1000 lbs plus averaged \$0.47/cwt stronger than the previous week's weighted average prices. Heifers from 300-400 lbs were up \$82.08/cwt from last week on average, 400-500 lbs up \$1.50/cwt, 500-600 lbs down \$9.99/cwt, 600-700 lbs down \$16.53/cwt, 700-800 lbs down \$17.17/cwt, 800-900 lbs down \$7.25/cwt and heifers 900 lbs and over averaged \$24.26/cwt weaker than the previous week's weighted average prices.

The Quebec electronic market this week sold at \$404.75 dressed on a picked-up basis, down \$ 10.25 from the previous week's trade on average.

Alberta fed trade last week saw steers and heifers average \$248.61/cwt and \$246.42/cwt respectively, trading \$4.77-6.41/cwt lower than previous week. On Wednesday August 28th, light trade developed with dressed sales reported from \$408-413/cwt delivered, \$5-7/cwt lower than the previous week. YTD Canadian fed cattle and cow exports to the US are 59,000 head larger than last year. This is the largest YTD Canadian export receipt since 2014. First half 2024 beef export receipts were 4% higher than last year. Beef retail features should improve leading up to the Labour Day holiday. According to the July 1st cattle inventory report, total beef cows in Canada were reported at 3.48 million head, down 2.2% compared to last year. Beef heifers kept back for breeding totaled 582,000 head, 0.8% larger than last year. Despite the slight uptick from last year, this is the second smallest beef breeding heifer number going back over 30 years.

The U.S. cash cattle trade last week saw dressed sales in Iowa and Nebraska ranged from \$290-295/cwt, \$3-8/cwt lower than the previous week. On August 28th, dressed sales in Iowa were marked at \$290/cwt, steady to \$5/cwt lower than the previous week. Live sales in Nebraska were at \$184/cwt, sales are positioned at the bottom end of last week's trading range. Live bids of \$184/cwt have been renewed in Nebraska and cattle are trading. Business in Texas and Kansas has been quiet, bids of \$182/cwt are being passed in the southern feeding states. Last week, 2025 Live Contracts set new contract lows. The market is currently oversold, there are still a lot of positives for the cattle industry as tighter cattle supplies are still in front of us.

The August 1st US cattle on feed report was released last Friday, and it should be viewed as neutral as marketings and placements were in line with expectations. August 1st cattle on feed inventory totaled 11.1 million head, slightly above last year, and the fifth largest August 1st inventory since reporting started. For the month of August, this is the fifth largest inventory since reporting started. Survey fed cattle marketings were 8% higher than last year, the year-over-year increase was expected as there were two additional weekdays this July versus last year. Feedlot placements for the month of July were 6% larger than last year. Year over year, the largest increase in placements were in Colorado (+30,000 head) and Nebraska (+25,000 head). August 1st cattle on feed inventories in the Pacific Northwest (Washington, California, and Idaho) are 30,000 head larger than last year. The largest year over year declines have been reported in Kansas (down 150,000 head).