

DAILY MARKET INFORMATION REPORT - FRIDAY Dec 20, 2024

ONTARIO DIRECT TO PACKER RAILGRADE CATTLE TRADE

Prices are on a carcass weight basis before grade and weight discounts for Dec 20, 2024:

A Grade Steers \$430.00/cwt delivered with delivery for the week of December 23rd \$429.00/cwt delivered with delivery for the week of December 23rd

ONTARIO LIVE CATTLE TRADE

Today at Brussels Livestock: 1.400 Head

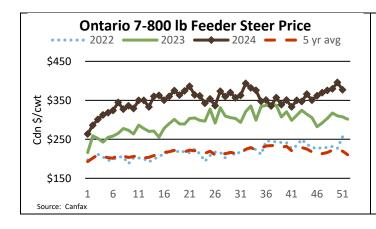
Price Range	Average	Тор	Heifers	Price Range	Average	Тор
344.00-368.00	358.69	368.00	900+	297.00-330.00	312.72	330.00
355.00-384.00	371.94	384.00	800-899	318.00-331.00	322.75	331.00
367.50-410.25	399.57	412.00	700-799	260.00-335.00	320.59	335.00
364.00-440.00	402.76	457.50	600-699	310.00-417.00	361.04	417.00
380.00-470.00	422.67	487.00	500-599	325.00-440.00	381.35	443.00
375.00-465.00	410.12	496.00	400-499	305.00-400.00	353.92	420.00
420.00-565.00	476.20	575.00	300-399	305.00-410.00	336.54	510.00
	344.00-368.00 355.00-384.00 367.50-410.25 364.00-440.00 380.00-470.00 375.00-465.00	344.00-368.00 358.69 355.00-384.00 371.94 367.50-410.25 399.57 364.00-440.00 402.76 380.00-470.00 422.67 375.00-465.00 410.12	344.00-368.00 358.69 368.00 355.00-384.00 371.94 384.00 367.50-410.25 399.57 412.00 364.00-440.00 402.76 457.50 380.00-470.00 422.67 487.00 375.00-465.00 410.12 496.00	344.00-368.00 358.69 368.00 900+ 355.00-384.00 371.94 384.00 800-899 367.50-410.25 399.57 412.00 700-799 364.00-440.00 402.76 457.50 600-699 380.00-470.00 422.67 487.00 500-599 375.00-465.00 410.12 496.00 400-499	344.00-368.00 358.69 368.00 900+ 297.00-330.00 355.00-384.00 371.94 384.00 800-899 318.00-331.00 367.50-410.25 399.57 412.00 700-799 260.00-335.00 364.00-440.00 402.76 457.50 600-699 310.00-417.00 380.00-470.00 422.67 487.00 500-599 325.00-440.00 375.00-465.00 410.12 496.00 400-499 305.00-400.00	344.00-368.00 358.69 368.00 900+ 297.00-330.00 312.72 355.00-384.00 371.94 384.00 800-899 318.00-331.00 322.75 367.50-410.25 399.57 412.00 700-799 260.00-335.00 320.59 364.00-440.00 402.76 457.50 600-699 310.00-417.00 361.04 380.00-470.00 422.67 487.00 500-599 325.00-440.00 381.35 375.00-465.00 410.12 496.00 400-499 305.00-400.00 353.92

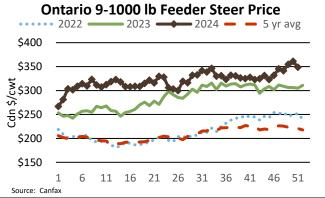
Choice calves are selling steady, 2nd cut calves are selling on an easier market

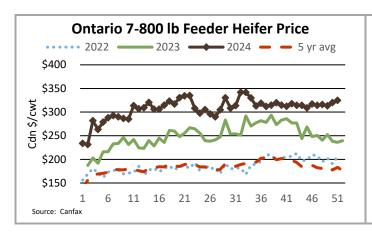
Ontario auction sales on Thursday saw weighted prices for:

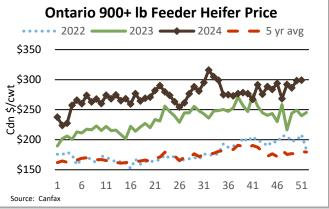
	Volume	Price Range	Average	Тор
Large & Medium Frame Fed Steers +1250 lb	129	240.00-267.25	255.33	268.00
Large & Medium Frame Fed Heifers +1000 lb	101	230.00-260.00	249.32	262.00
Fed Steers, Dairy & Dairy Cross +1250 lb	16	225.00-235.00	228.92	235.00
Cows	650	109.08-157.55	131.86	236.00
Bulls under 1600 lb	8	147.25-175.00	158.37	235.00
Bulls over 1600 lb	22	131.36-194.36	167.75	230.00
Veal calves over 600 lb	148	258.84-329.36	295.67	248.00

To check out individual auction market results on the BFO website go to https://www.ontariobeef.com/market-info/auction-reports/individual-auction-market-reports









ONTARIO STOCKER & FEEDER TRADE

Stocker sale at Ontario Livestock Exchange: Dec 19, 2024 - 685 Stockers

Steers	Price Range	Average	Тор	Heifers	Price Range	Average	Тор
1000+	290.00-340.00	318.48	340.00	900+	230.00-287.50	262.20	287.50
900-999	325.00-355.00	339.83	355.00	800-899	230.00-292.50	261.70	330.00
800-899	330.00-382.50	365.33	382.50	700-799	260.00-350.00	326.67	350.00
700-799	365.00-441.00	394.57	441.00	600-699	275.00-370.00	319.95	370.00
600-699	370.00-472.00	434.09	472.00	500-599	305.00-360.00	329.46	415.00
500-599	345.00-510.00	439.34	510.00	400-499	335.00-480.00	406.82	480.00
400-499	210.00-475.00	399.50	475.00	300-399	270.00-510.00	397.22	510.00
<399	465.00-540.00	505.74	540.00	<299	275.00-510.00	394.50	510.00

Feeders continue to sell higher at excellent demand.

Stocker sale at Ontario Stockyards Inc: Dec 19, 2024 - 832 Stockers

Steers	Price Range	Average	Тор	Heifers	Price Range	Average	Тор
1000+	140.00-230.00	175.00	255.00	900+	210.00-284.00	254.54	300.00
900-999	265.00-335.00	296.46	335.00	800-899	240.00-290.00	271.20	302.50
800-899	242.50-386.00	340.48	386.00	700-799	280.00-340.50	320.75	355.00
700-799	312.50-413.00	368.32	413.00	600-699	300.00-390.00	357.71	390.00
600-699	375.00-475.00	431.54	484.50	500-599	350.00-450.00	391.18	450.00
500-599	415.00-539.00	484.75	539.00	400-499	345.00-445.00	404.17	480.00
400-499	470.00-577.00	525.23	577.00	300-399	300.00-460.00	390.79	460.00
<399	400.00-570.00	504.36	590.00				

Quality considered; stockers traded steady to last week's stronger market.

U.S. BOXED BEEF CUT-OUT VALUES (U.S. FUNDS)

	Choice	Select
	600-900	600-900
Cutout Values (noon estimate):	315.85	285.91
Change (from yesterday's close):	-4.84	+1.80
Current Five Day Average:	316.98	286.32

QUEBEC ELECTRONIC AUCTION MARKET (F.O.B. THE FEEDLOT)

ALBERTA DIRECT TRADE

Alberta direct trade this week seen light trade develop with dressed sales ranging from \$418.00-420.00/cwt delivered, \$2.00 to \$3.00/cwt higher than the previous week. Most of the cattle that traded this week would be picked up in a couple weeks. There have been a few reports packers are trying to pull January contract cattle forward. US packer interest was supportive and light volumes of Western Canadian fed cattle traded South, sales to the US were at a premium over local deals. On a dressed basis Eastern Canadian fed prices are at a \$10/cwt premium over the Alberta market.

Steers Live- FOB N/T Rail- del 418.00-420.00
Heifers Live- FOB N/T Rail- del 418.00-420.00

U.S. TRADE (U.S. FUNDS)

The U.S. cash cattle trade saw light trade reported in Iowa and Nebraska yesterday with dressed sales ranging from \$302.00-305.00/cwt, steady with the previous week. Live sales in the Northern feeding states were reported at \$195.00/cwt, full steady. While live sales in the Southern feeding states were reported at \$191.00/cwt, steady with last week. Business remains quiet today with live bids of \$191.00/cwt noted in Kansas. USDA is scheduled to release its December 1st cattle on feed report this afternoon. Pre-report estimates are indicating November placements to be down 4% compared to last year while fed cattle marketings are projected to be 2% lower. December 1st cattle on feed inventories are projected to be just over 12 million head, steady with a year ago.

Choice and Select Steers and Heifers: Live 191.00-195.00 Rail 303.00-305.00

CHICAGO MERCANTILE EXCHANGE

Closing quotes on futures today were as follows:

Live Catt	tle	•	Feeder	Cattle		Corn		
Dec	191.32	+0.97	Jan	255.60	+1.12	Mar	4.462	+5.4
Feb	188.40	+1.85	Mar	255.82	+1.25	May	4.516	+5.4
Apr	190.12	+1.52	Apr	256.75	+1.30	Jul	4.544	+5.2
Jun	184.85	+1.25	May	256.80	+1.27	Sep	4.350	+4.0
Aug	183.20	+1.17	Aug	261.65	+1.42	Dec	4.376	+3.0
Oct	185.07	+1.05	Sep	261.07	+1.40	Mar	4.492	+2.6

Soybeans			Soft Red Winter Wheat			Canadian \$			
	US \$/bu			US \$/bu					
Jan	9.744	+11.4	Mar	5.330	0.0	Spot	69.67	+0.16	
Mar	9.792	+12.6	May	5.426	-0.6	Mar	69.89	+0.15	
May	9.880	+13.0	Jul	5.502	-0.6	Jun	70.14	+0.17	
Jul	9.980	+13.0	Sep	5.632	-1.0	Sep	70.38	+0.17	
Aug	9.950	+13.0	Dec	5.810	-0.6	Dec	70.62	+0.18	
Sep	9.832	+11.6	Mar	5.964	-1.0	Mar	70.85	+0.18	

Beef Farmers of Ontario I Phone: 519.824.0334 I Fax: 519.824.9101 I Email: markets@ontariobeef.com

ONTARIO STOCKER & FEEDER SPECIAL FALL SALES

11:00 am	Community Livestock Exchange	Quinte Cattlemen's Sale
10:00 am	Kawartha Lakes Sales Barn	Peterborough Cattlemen/ Victoria Beef Producers-
11:00 am	Community Livestock Exchange	Quinte Cattlemen's Sale
10:00 am	Grey Bruce Livestock Co-op -Wiarton	Stocker Sale – 90% vaccinated
11:00 am	Community Livestock Exchange	Quinte Cattlemen's Sale
10:00 am	Algoma Co-op Livestock- Thessalon	Stockers- Farm fresh, 50% vaccinated,
10:00 am	Kawartha Lakes Sales Barn	Peterborough Cattlemen/ Victoria Beef Producers
	10:00 am 11:00 am 10:00 am 11:00 am 10:00 am	10:00 am Kawartha Lakes Sales Barn 11:00 am Community Livestock Exchange 10:00 am Grey Bruce Livestock Co-op -Wiarton 11:00 am Community Livestock Exchange 10:00 am Algoma Co-op Livestock- Thessalon