

DAILY MARKET INFORMATION REPORT - FRIDAY Aug 23, 2024

ONTARIO DIRECT TO PACKER RAILGRADE CATTLE TRADE

Prices are on a carcass weight basis before grade and weight discounts:

A Grade Steers

A Grade Heifers

No new trade or bids reported.

No new trade or bids reported.

ONTARIO LIVE CATTLE TRADE

Today at Brussels Livestock: 975 Head

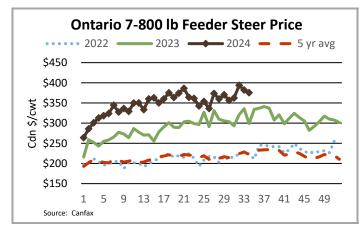
Steers	Price Range	Average	Тор	Heifers	Price Range	Average	Тор
1000+	287.00-321.00	303.99	321.00	900+	275.00-297.00	283.21	319.50
900-999	301.00-331.00	320.32	331.00	800-899	306.00-329.00	318.40	329.00
800-899	323.00-353.00	338.97	353.00	700-799	267.00-355.00	311.63	355.00
700-799	315.00-380.00	343.67	450.00	600-699	297.50-361.00	330.55	361.00
600-699	345.00-462.00	406.69	462.00	500-599	255.00-377.00	331.96	405.00
500-599	375.00-482.00	456.97	482.00	400-499	395.00-426.00	413.62	450.00
400-499	370.00-445.00	415.00	482.50				

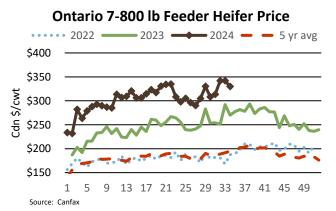
Choice calves sold steady, second cut calves and yearlings sold easier.

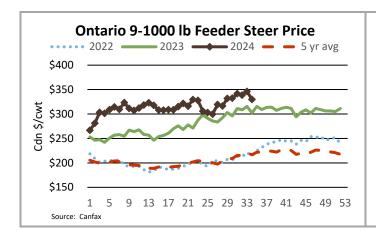
Ontario auction sales on Thursday saw weighted prices for:

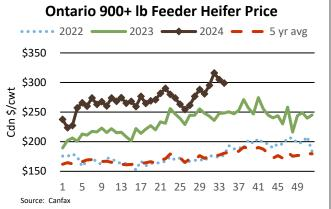
	Volume	Price Range	Average	Тор
Large & Medium Frame Fed Steers +1250 lb	58	238.00-253.50	245.54	253.50
Large & Medium Frame Fed Heifers +1000 lb	57	232.46-244.25	238.78	248.50
Fed Steers, Dairy & Dairy Cross +1250 lb	67	203.00-228.00	216.11	233.00
Fed Heifers, Dairy & Dairy Cross +1000 lb	11	213.09-224.00	218.84	228.00
Cows	349	130.17-183.02	158.28	239.00
Bulls under 1600 lb	9	175.56-218.78	191.20	260.00
Bulls over 1600 lb	22	176.82-229.95	206.05	250.00
Veal 600 lb and over	99	230.00-281.00	257.01	291.00

To check out individual auction market results on the BFO website go to https://www.ontariobeef.com/market-info/auction-reports/individual-auction-market-reports









ONTARIO STOCKER & FEEDER TRADE

Stocker sale at Ontario Livestock Exchange: Aug 22, 2024 - 507 Stockers

Steers	Price Range	Average	Тор	Heifers	Price Range	Average	Тор
1000+	230.00-290.00	265.25	290.00	900+	227.50-285.00	267.72	285.00
900-999	290.00-300.00	294.17	315.00	800-899	230.00-322.50	292.22	322.50
800-899	305.00-357.00	339.33	357.00	700-799	325.00-364.00	357.28	364.00
700-799	342.50-405.00	369.65	405.00	600-699	335.00-395.00	368.31	400.00
600-699	360.00-445.00	412.45	445.00	500-599	300.00-427.50	377.23	427.50
500-599	360.00-495.00	432.88	500.00	400-499	310.00-410.00	362.94	410.00
400-499	360.00-550.00	481.76	580.00				
399-	395.00-620.00	512.00	635.00				

Stockers sold at barely steady prices. Vaccinated stocker sales every Wednesday at 1:00 pm!

Stocker sale at Ontario Stockyards Inc - Aug 22, 2024 - 285 Stockers

Steers	Price Range	Average	Тор	Heifers	Price Range	Average	Тор
900-999	305.00-344.00	327.50	344.00	700-799	310.00-328.00	318.47	328.00
800-899	330.00-379.00	353.94	379.00	600-699	327.50-352.50	337.41	352.50
700-799	380.00-411.50	395.31	415.00	500-599	350.00-420.00	380.14	420.00
600-699	359.00-440.00	398.12	479.00	400-499	390.00-440.00	417.45	450.00
500-599	395.00-475.00	439.83	485.00				
400-499	385.00-545.00	498.57	545.00				

Stockers sold on a steady market with quality considered.

U.S. BOXED BEEF CUT-OUT VALUES (U.S. FUNDS)

Choice	Select
600-900	600-900
317.34	300.46
+1.35	-1.57
315.85	301.75
	317.34 +1.35

QUEBEC ELECTRONIC AUCTION MARKET (F.O.B. THE FEEDLOT)

Price \$415.00-\$415.00

Change from Last Week

For the week ending Aug 21, 2024

415.00 -3.00

ALBERTA DIRECT TRADE

Alberta direct trade this week saw light trade develop with dressed sales ranging from \$415.00-418.00/cwt delivered, steady to \$1.00/cwt lower than the previous week. Most of the cattle that traded were scheduled for the week of September 16th and 23rd delivery. A few cattle were booked for October delivery. Weighted average fed prices are on track to close the week around \$5.00/cwt lower. This will be the first time in nineteen weeks that fed prices have closed below \$250.00/cwt. Light clean up trade is still possible as there are 1,200 head of cattle listed on the Fed Cattle Exchange.

 Steers
 Live- FOB
 N/T
 Rail- del
 415.00-418.00

 Heifers
 Live- FOB
 N/T
 Rail- del
 415.00-418.00

U.S. TRADE (U.S. FUNDS)

The U.S. cash cattle trade saw light trade in Nebraska yesterday at \$184.00/cwt live, traded \$5.00/cwt lower than last week. Dressed sales were reported at \$293.00/cwt, \$6.00/cwt lower than the previous week. Live sales in Kansas were reported at \$183.00/cwt, \$3.00/cwt lower. USDA is scheduled to release its August 1st cattle on feed report this afternoon. Pre-report estimates indicate July placements to be 4% larger than last year while fed cattle marketings are projected to be up 8%. August 1st cattle on feed inventories are expected to be steady with a year ago.

Choice and Select Steers and Heifers: Live 184.00-186.00 Rail 292.00-294.00

CHICAGO MERCANTILE EXCHANGE

Closing quotes on futures *today* were as follows:

Live Cattle			Feeder	Cattle		Corn	Corn			
Aug	182.57	+0.02	Aug	242.57	+0.60	Sep	3.676	-3.6		
Oct	175.70	-0.20	Sep	238.57	+0.37	Dec	3.910	-2.4		
Dec	175.20	-0.32	Oct	234.37	+0.12	Mar	4.094	-2.0		
Feb	176.47	-0.17	Nov	231.60	-0.35	May	4.200	-1.4		
Apr	178.10	-0.12	Jan	229.17	-0.57	Jul	4.270	-0.6		
Jun	172.67	-0.17	Mar	230.05	-0.67	Sep	4.264	-0.2		

Soybeans			Soft Red Winter Wheat			Canadia	Canadian \$			
	US \$/bu		US \$/bu							
Sep	9.520	+10.6	Sep	5.022	-8.6	Spot	74.01	+0.49		
Nov	9.730	+11.4	Dec	5.280	-7.4	Sep	74.06	+0.49		
Jan	9.906	+11.2	Mar	5.490	-7.2	Dec	74.24	+0.48		
Mar	10.062	+11.0	May	5.606	-7.4	Mar	74.38	+0.47		
May	10.214	+11.0	Jul	5.670	-7.2	Jun	74.49	+0.46		
Jul	10.324	+11.0	Sep	5.792	-7.0	Sep	74.58	+0.45		

Beef Farmers of Ontario I Phone: 519.824.0334 I Fax: 519.824.9101 I Email: markets@ontariobeef.com